

MEDIUM VOLTAGE DRIVES, 2020

ACS2000 industrial drive

The flexibility you require. The reliability you expect.

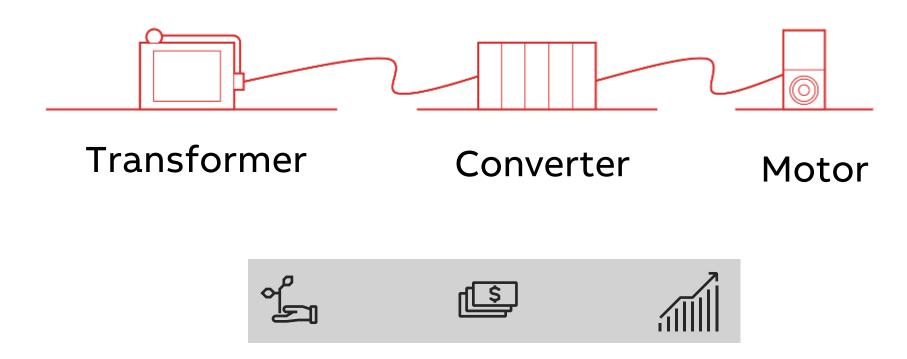
9AKK107045A7281, REV. B



Get more using less

Our medium voltage drives run your motors based on the demands of your process rather than running them at full speed and ensure **optimized power consumption** and **process efficiency**.

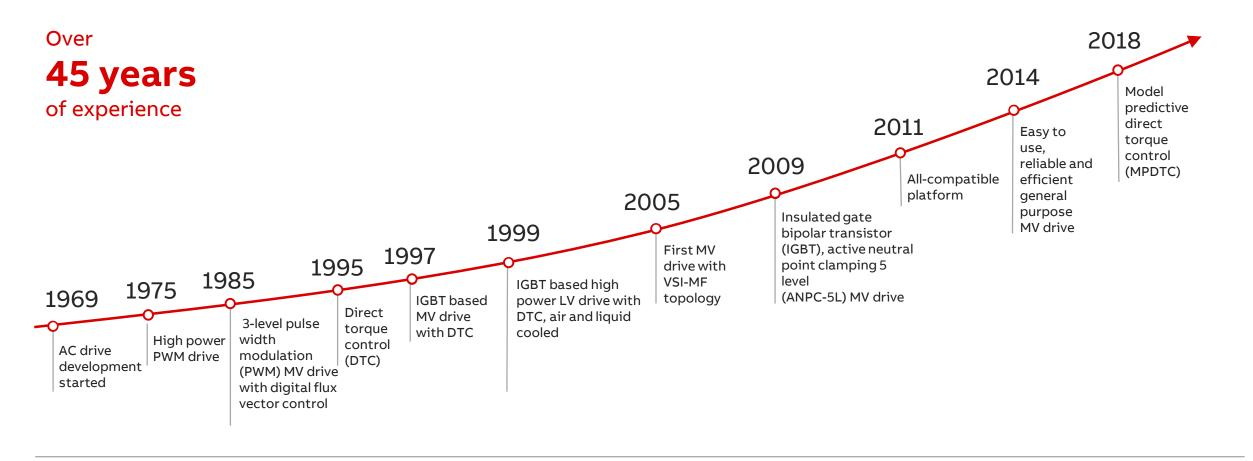
This will add up to cost and time savings for you.





The forerunner of technology

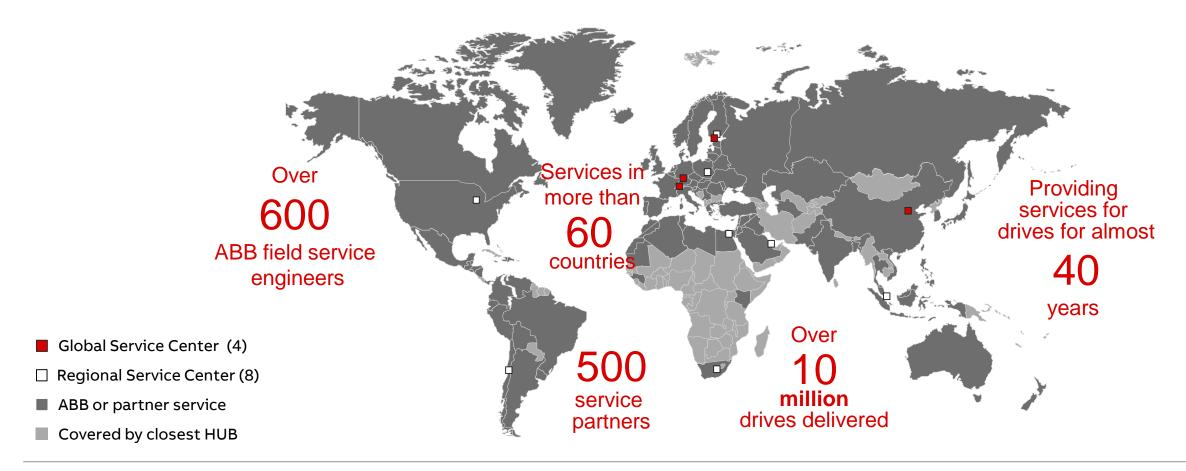
Cornerstones of innovation





You choose, we respond. Globally.

The service network is well structured to ensure you have all the **experts close at hand**. We have local drives and control service units complemented by external ABB value providers in over 60 countries.





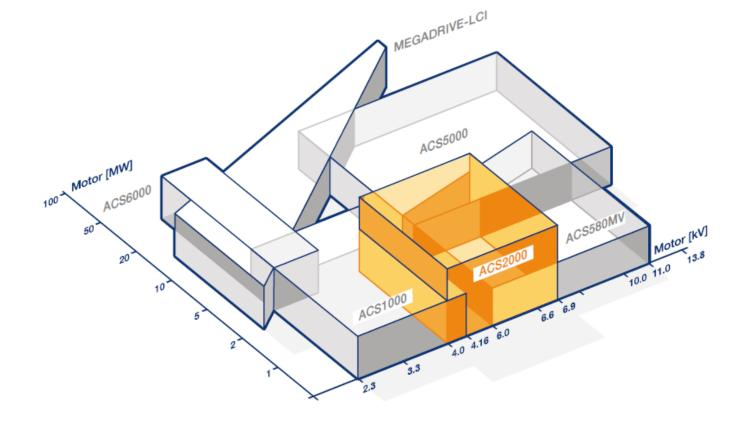
The ACS2000 Industrial drive

Power range: 250 kW – 3.68 MW (335 – 5000 HP)

Output voltage: 4.0 – 6.9 kV

Input voltage: 4.0 – 6.9 kV*

Air cooled





^{*} Higher than 11 kV on request

Reliable across all applications

The ACS2000 masters simple and demanding applications and fulfills the needs for your specific performance.



Power generation



Food and beverage



Water and waste water



Wind



Cement



Mining and minerals



Metals



Marine







Pulp & Paper



HVAC

The ACS2000 industrial drive

The flexibility you require.

Configurable drive to meet your specific needs

Different configurations of the ACS2000 adapt the drive to meet the requirements of your application and fit into your industrial environment.

Market specific design



Certificates & standards





Safety requirements









Collaboration with technical experts







Technical features



Use the ACS2000 in every global operation

Market specific product variants make the drive compatible with common IEC and NEMA motor voltages.

NEMA market specific design

- NEMA motors
- Americas
- ANSI / IEEE / NEMA industry standards
- 4.16 kV
- UL / CSA certification

IEC market specific design

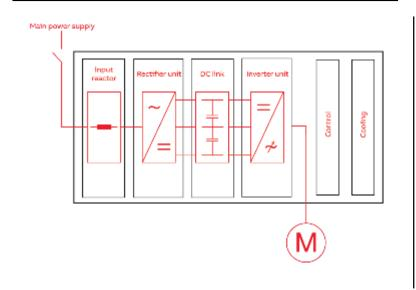
- IEC motors
- EMEA / Asia Pacific
- IEC / EN / CE industry standards
- 6.0 kV / 6.6 kV / 6.9 kV



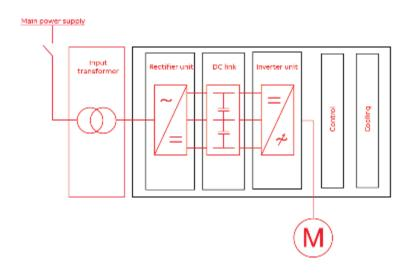
Design flexibility for smooth integration into your supply network

Easy grid connection using an integrated or external transformer, or a direct-to-line connection.

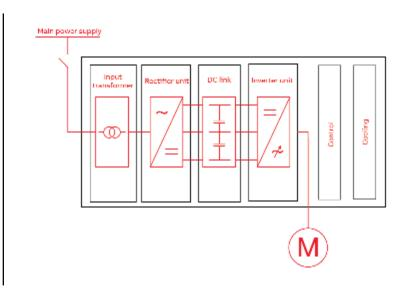
Direct-to-line



External transformer



Integrated transformer



Small footprint, light weight Easy to retrofit to DOL motors Simple installation Lower heat loss in e-room Galvanic isolation Voltage matching Simple installation Galvanic isolation Voltage matching



Design flexibility for smooth integration into your supply network

The drive is available with two line side connection configurations DFE and AFE.

Diode front end (DFE) – 24 pulse

Simple

Reliable diode 24- pulse rectifier solution enables compliance with all common harmonic standards

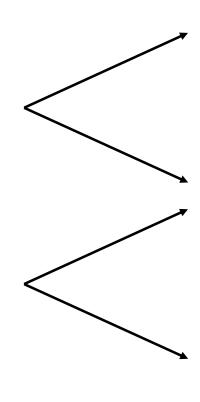
DFE enables drive configurations for industry specific solutions e.g. motors in hazardous areas or long motor cables

Active front end (AFE)

Regenerative

Innovative AFE solution, which is compliant with all common harmonic standards

The AFE feature enables **regeneration**, which allows energy efficient continous braking leading to significant **energy savings**.



Integrated transformer

Small footprint, light weight Easy to retrofit to DOL motors Simple installation

External transformer

Lower heat loss in e-room Galvanic isolation Voltage matching

Direct-to-line (DTL)

Simple installation Galvanic isolation Voltage matching



Benefit from the compact footprint

Due to ACS2000's **compact size and light weight**, you will save on transportation costs and need less space in the electrical room.



IEC 6 kV DTL

Length: 2'205 mm (Frame 1)
 3'800 mm (Frame 2)

Height: 2'490 mm (incl. cooling fan)

Depth: 1'140 mm



IEC 6 kV AFE external transformer

Length: 1'705 mm (Frame 1)
 3'000 mm (Frame 2)

Height: 2'490 mm (incl. cooling fan)

Depth: 1'140 mm



IEC 6 kV DFE external transformer

- Length: 1'730 mm (Frame 1) 2'180 mm (Frame 2) 2'530 mm (Frame 3) 2'530 mm (Frame 4)

Height: 2'490 mm (incl. cooling fan)

Depth: 1'140 mm



IEC 6 kV DFE integrated transformer

Length: 3'330 mm (Frame 1)
 4'380 mm (Frame 2)
 4'930 mm (Frame 3)
 5'130 mm (Frame 4)

Height: 2'490 mm (incl. cooling fan)

Depth: 1'140 mm



Operation in hazardous areas

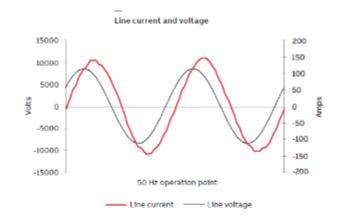
For every motor type the ACS2000 enables drive operation.

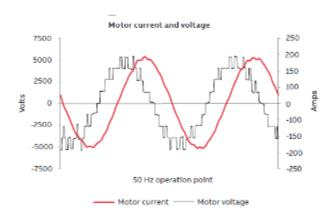




Choose an output sine filter to gain perfect output power

Side effects of an inverter such as voltage reflections and common mode voltages will be totally eliminated, resulting in an **excellent waveform** voltage and current waveform supplied to the motor.





Use a sine filter for:

- Retrofitting of old motors with an aged insulation system
- Very long motor cables
- Special application such as electric submersible pumps (ESP) and conveyors in underground mines



Best fit for your application

For standard applications in all industries, the ACS2000 is a perfect fit. With a range of pre-engineered options we can easily customize the drive as desired.

Selection of pre-engineered options



Operation at elevated ambient temperature



Customized spare parts package



Insulator and earthing switch up to 13.8 kV



Customer IOs wired to terminal blocks



Reduced noise level



Permanent magnet motor control



Operation at high altitude



Marine - design and spot approval



Operation for 3.3 – 5.5 kV motors



Integrated transformer up to 22 kV input voltage



EU preferential origin



Supply voltage tolerance up to +20%



Variety of fieldbus communication methods between customer and drive



The ACS2000 industrial drive

The reliability you expect.

Workforce and property are protected from dangerous electric arcs with the ACS2000's **arc resistant design**. **Certified functional safety** features and an integrated **DC grounding switch** make your system safe and reliable.

ABB standard



Arc fault resistant

Arc fault resistant design and certification in accordance with IEC62271-200



Functional safety

SIL3 / Ple certified stop functions in accordance with IEC60204-1

- Emergency off
- Emergency stop

SIL3 / Ple certified safety functions in accordance with IEC61800-5-2

Safe torque off



ABB offers IAC certified arc resistant design with arc elimination as an option.

Arc fault

- Arc faults are caused by a breakdown of the insulation
- Short circuit currents flow through ionized air, called an arc
- As a primary effect, high energy is released, causing a pressure, sound and heat wave
- Harmful gases and particles represent a secondary danger



Arc fault safety: ABB's approach – the 4 safety classes

Class I: Protection based on arc prevention Equipment damage in case of an arc: severe

Class II: Protection based on arc resistant cabinet structure Equipment damage in case of an arc: severe

Class III: Protection based on external arc fault limitation and elimination

Equipment damage in case of an arc: moderate

Class IV: Fast arc elimination Equipment damage in case of an arc: neglegible



ABB offers IAC certified arc resistant design with arc elimination as an option.

Class I

- Design of insulation systems in accordance with relevant IEC and NEMA standards to prevent arcs and provide personnel safety
- Standard for MV drives
- Class I is not a certified arc resistant design, it is mainly focusing of arc fault prevention

Based on design according to:

IEC 60146-1-1

IEC 61800-4

Class II

- The cabinet is designed to withstand the pressure of an arc flash
- Arc fault is contained in the cabinet or guided through pressure relief vents

Class III

- HV Fuses are applied externally to the drive in order to limit the arc fault current to less than half cycle of the fundamental AC frequency (< 10ms in case of 50Hz supply)
- This method is only used to reach arc resistant designs for MV drives connected without external drive transformer to the mains (integrated transformer solutions and DTL solutions)
- ABB applies this solution in combination with Class I and II

Class IV

- This is a ABB patented method, ABB MV drives "protection firing" system. The arc fault is detected and converted into a non severe bolted short circuit
- For an even faster detection and elimination (4-8 ms), an optical ABB arc fault detection system is available
- Provides highest level of personnel safety and the equipment remains undamaged and can be immediately restarted after inspection and elimination of the arc ignition cause

Arc resistant design IAC Certified according to IEC62271-200



High personnel safety – Comparison between a Class II and a Class IV MV drive

ABB offers IAC certified arc resistant design with arc elimination as an option.


Class II product



Classification 23kA, 0.5s

IP54

Class IV product



Classification 28kA, 0.5 IP42

No damages after an arc with Class IV



Functional safety options

Modulation immediately stopped while MCB is being opened.

Emergency Off (EOFF)

The EOFF command is initiated by internal or external means (internal control, safety pushbutton, or user-controlled relays). When the EOFF command is detected by the safety logic, the MCB opens and the motor is coasted to a stop.

Emergency Stop (ESTOP)

A controlled stop with power available to the machine actuators to achieve the stop and then removal of power when the stop is achieved.

The ESTOP is simply a redundant time delay to trigger the EOFF function. This time delay (30s maximum) allows the software to ramp the motor down with its software functionality which cannot be certified. At the end of this time duration, the timer will initiate the EOFF function independently of the software.

The STO command energizes the same circuitry as the EOFF function. The MCB opens so that there is no energy flowing into the drive and the motor is left to coast down to a stop.

Safe torque off (STO)

Advantages:

Reuse of existing system component

Lowest system costs



Increase productivity due to precise process control

The ACS2000 drive control platform uses ABB's direct torque control (DTC) for increased process efficiency.

Benefits

- Uniform product quality of your process
- Precise control of motor condition
- Accurate torque and speed control, also at low speed, as well as full starting torque
- No pre-defined switching frequency, for each control cycle the optimum switching parameter is used
- Reduces energy consumption
- Limitation of produced harmonics





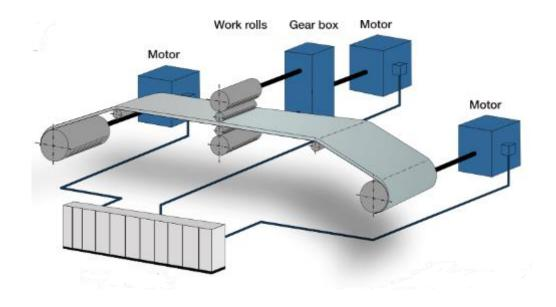
Reliable performance of constant torque loads

In addition to square torque loads, the ACS2000 permits operation of **constant torque loads** enabling accurate performance of **conveyors**, **compressors**, **mixers**, **mills**, **extruders**, **hoists**, **crushers and positive displacement pumps**.

Benefits

- Applications where the torque loading is not a function of speed
- Setting default points for minimum and maximum speed in between which constant torque is requested
- Due to high dynamic response to torque changes, uniform product qualiy
- Thickness, flatness and tension control

Example reversing cold mill





Made in EU

We are producing the ACS2000 IEC in our factory in Poland, giving origin guarantee.







The ACS2000 industrial drive

The configuration you need.

ACS2000 – Hardware overview

Frames, voltages and power

	IEC 6.0 kV		IEC 6.6 kV		IEC 6.9 kV		NEMA 4.16 kV
Configuration	DTL / AFE	DFEe / DFEi	DTL / AFE	DFEe / DFEi	DTL / AFE	DFEe / DFEi	DTL
Frame 1	250 – 800 kW	250 – 800 kW	275 – 880 kW	275 – 880 kW	290 – 920 kW	290 – 920 kW	300 – 1000 HP
Frame 2	900 – 1600 kW	900 – 1600 kW	990 – 1760 kW	990 – 1760 kW	1035 - 1840 kW	1035 – 1840 kW	1250 – 2000 HP
Frame 3		1800 – 2400 kW		1980 – 2640 kW		2070 – 2760 kW	2250 – 3000 HP
Frame 4		2500 – 3200 kW		2750 – 3520 kW		2875 – 3680 kW	

DTL: direct-to-line

AFE: active front end with external transformer DFEe: diode front end with external transformer DFEi: diode front end with integrated transformer



ACS2000 - NEMA 4 kV DTL

Small footprint, light weight



- 4.0 4.16 kV system voltage
- Integrated fans
- UL/cUL certified
- Cabinet dimensions

Length: 1'940 mm (Frame 1)

2'915 mm (Frame 2)

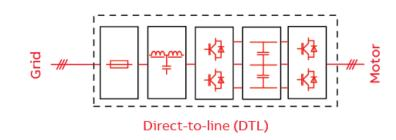
3'485 mm (Frame 3)

Height: 2'106 mm (converter only)

2'500 mm (incl. cooling fan)

– Depth: 1'140 mm

– Weight: 2'100 – 4'100 kg





ACS2000 - IEC 6 kV DTL

Small footprint, light weight



- 6.0 6.9 kV system voltage
- Integrated fans
- Cabinet dimensions

Length: 2'205 mm (Frame 1)

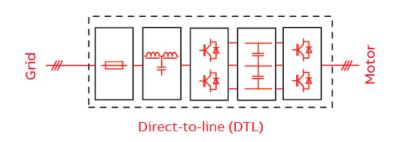
3'800 mm (Frame 2)

Height: 2'100 mm (converter only)

2'490 mm (incl. cooling fan)

Depth: 1'140 mm

Weight: 2'500 – 4'260 kg





ACS2000 - IEC 6 kV DFEe

Lowest cooling demand, perfect voltage matching



- 6.0 6.9 kV system voltage
- Integrated fans
- Cabinet dimensions

Length: 1'730 mm (Frame 1)

2'180 mm (Frame 2) 2'530 mm (Frame 3)

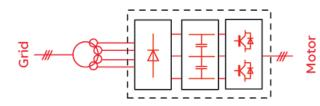
2'530 mm (Frame 4)

Height: 2'100 mm (converter only)

2'490 mm (incl. cooling fan)

– Depth: 1'140 mm

Weight: 1'500 – 2'100 kg



Diode front end, external transformer (DFE)



ACS2000 - IEC 6 kV DFEi

Simple installation, perfect voltage matching



- 6.0 6.9 kV system voltage
- Integrated fans
- Cabinet dimensions

Length: 3'330 mm (Frame 1)

4'380 mm (Frame 2) 4'930 mm (Frame 3)

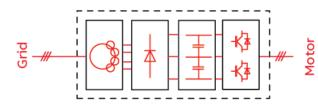
5'130 mm (Frame 4)

Height: 2'100 mm (converter only)

2'490 mm (incl. cooling fan)

Depth: 1'140 mm

– Weight: 3'120 – 8'200 kg



Diode front end, integrated transformer (DFEi)



ACS2000 - IEC 6 kV AFE

Regenerative, low harmonic



- 6.0 6.9 kV system voltage
- Integrated fans
- Cabinet dimensions

Length: 1'705 mm (Frame 1)

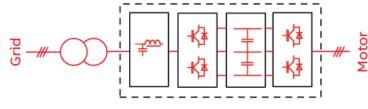
3'000 mm (Frame 2)

Height: 2'100 mm (converter only)

2'490 mm (incl. cooling fan)

Depth: 1'140 mm

Weight: 1'550 – 2'550 kg



Active front end, external transformer (AFE)



Service and support

Services to match your needs.

Every ACS2000 is equiped with ABB AbilityTM to enable remote condition monitoring.

Your service needs depend on your operation, life cycle of your equipment and business priorities.

We have identified our customers' four most common needs and defined service options to satisfy them.

Services to match your needs

If your drives require Maximize your drive's immediate action, our global lifetime with our services. network is at your service. Keep your drives running with Get optimal performance out precisely planned and executed of your machinery and systems. maintenance. **Rapid response** Life cycle management **Operational efficiency Performance improvement**



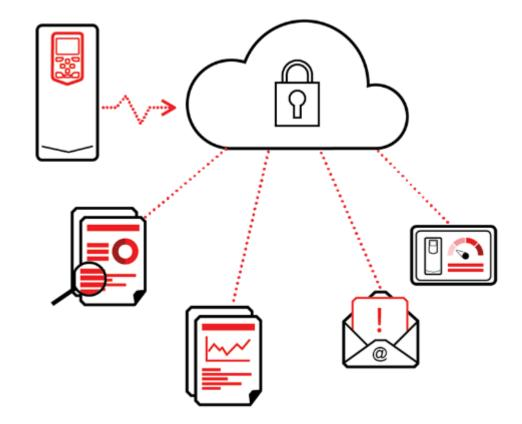
ABB Ability™ Condition Monitoring service

Always one step ahead

Reveal your drive's true potential

ABB Ability™ Condition Monitoring for drives is a service that delivers you accurate, real-time information about drive events to ensure your equipment is available, reliable and maintainable. The data can be stored in the cloud or in your local storage.

When you have all the facts, you can make the right decisions.





Providing the right blend of technology, expertise and information

According to your needs

Make the best decisions



You know your process, we know the drives.

Our monitoring system provides you with data and information from the drives for your best decisions.

Reduce the risks



You have the information when needed most.

Our monitoring system is continuously collecting data for you to set warning limits and to trouble-shoot potential problems

Available on your need

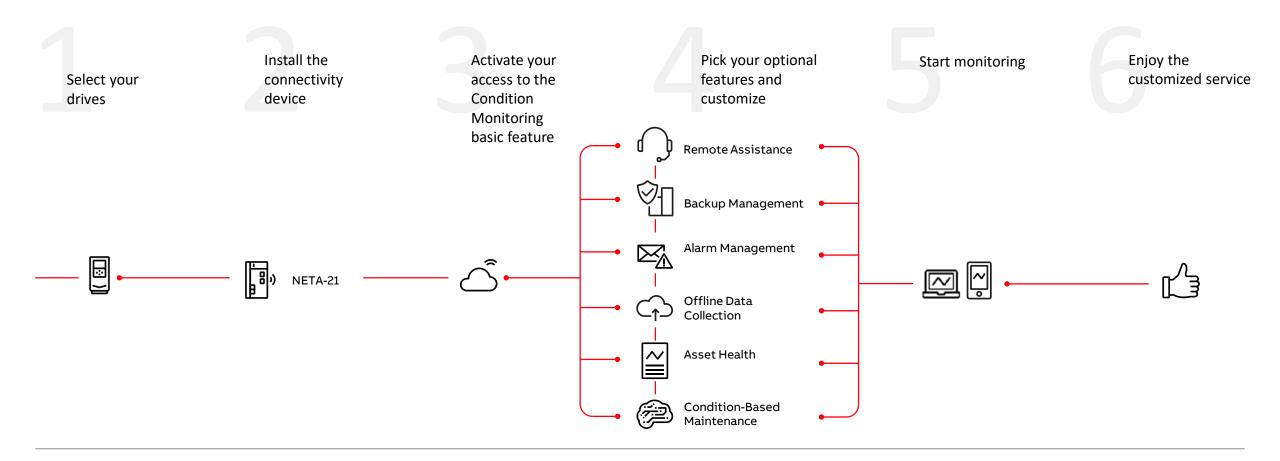


You can combine Remote Assistance Service Product with Condition Monitoring Service.

Our experts will always be on hand to consult with you.

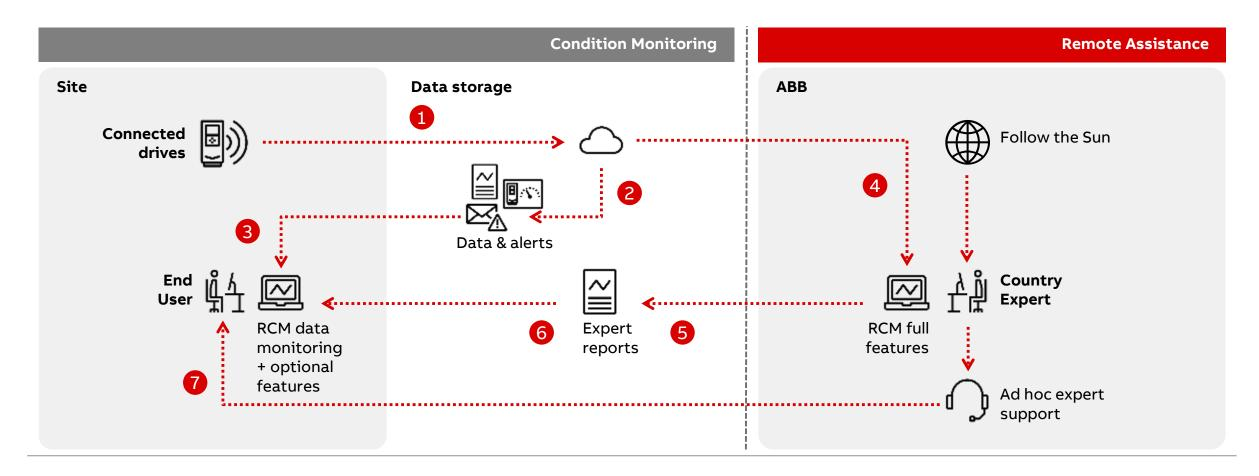


Customize your own remote service plan for drives



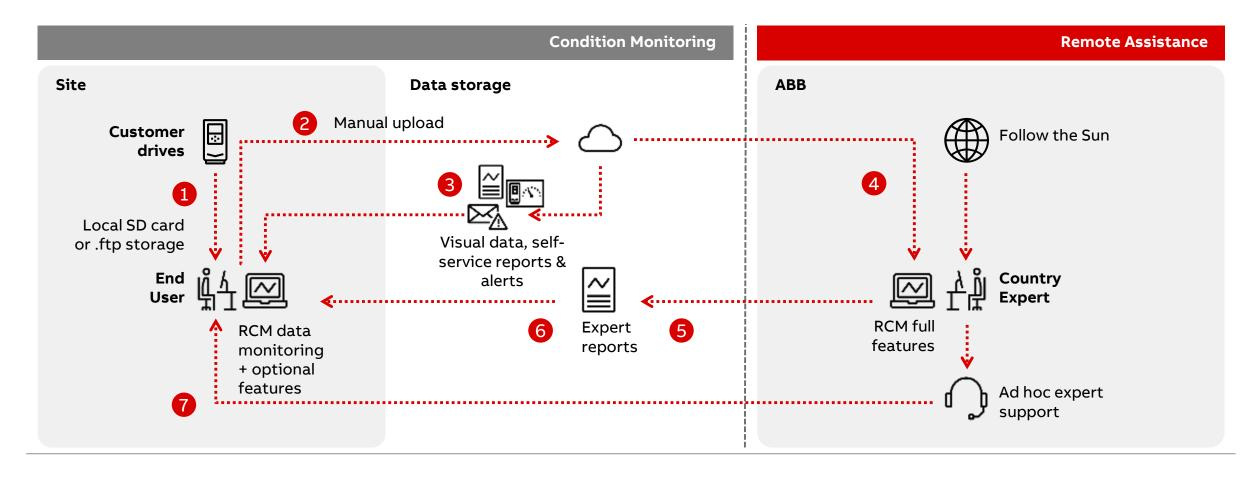


Remote Condition Monitoring: End User Solution, permanent connection



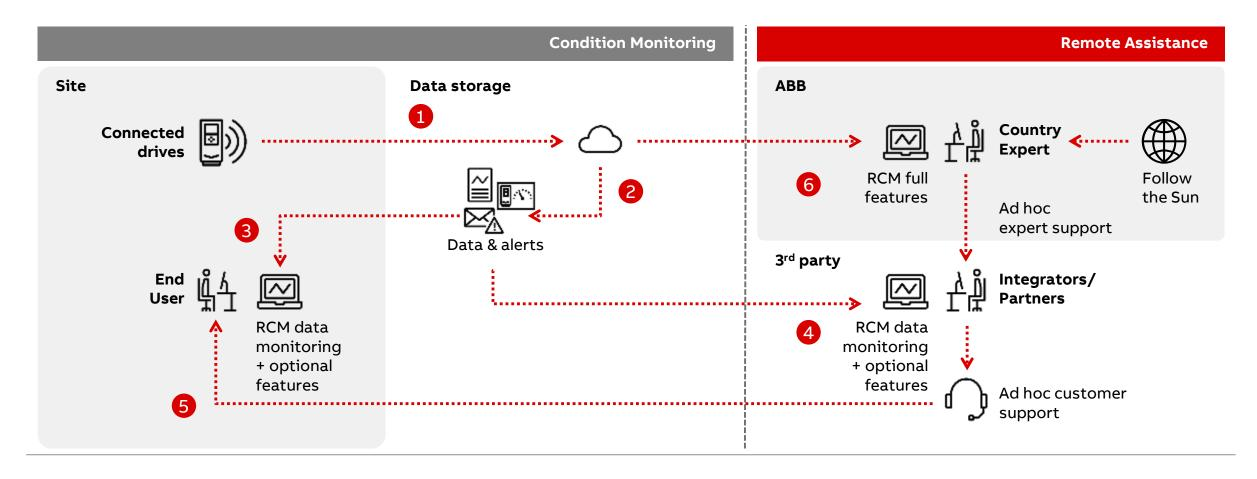


Remote Condition Monitoring: End User Solution, bulk upload / manual data injection



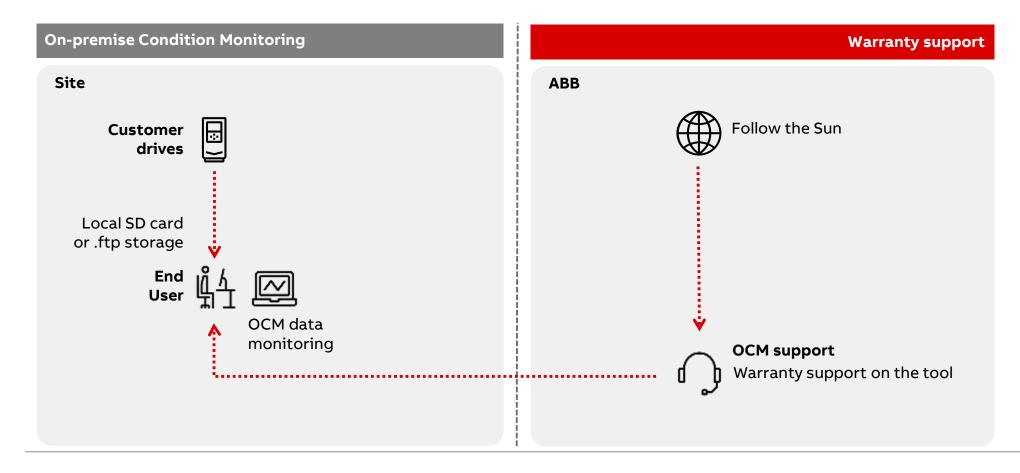


Remote Condition Monitoring: Partners/Integrators Solution





On-premise Condition Monitoring: End User Solution





Minimizing your downtime by easy maintainability

Service and maintenance for the ACS2000 is simple and smooth as you have easy front access to all components. In addition to various diagnostic tools, you will profit by convenient remote monitoring.

Fast commissioning by "DriveStartupTM" software (step-bystep guidance)



Fast maintenance due to easy front access to the drive

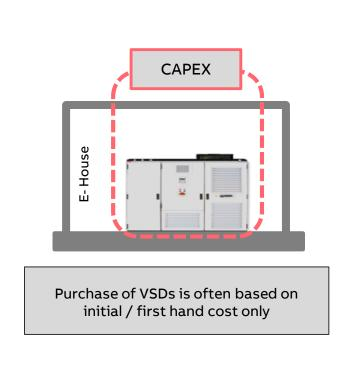
Withdrawable phase modules allow quick replacement of components

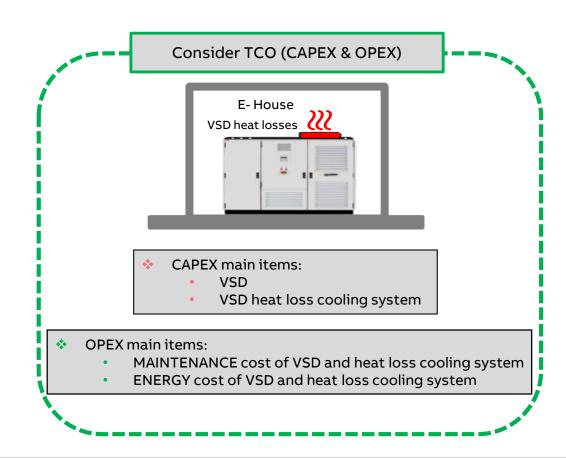


Total cost of ownership

Choose the most economical solution.

Consider total cost of ownership (TCO) instead of VSD purchase price only

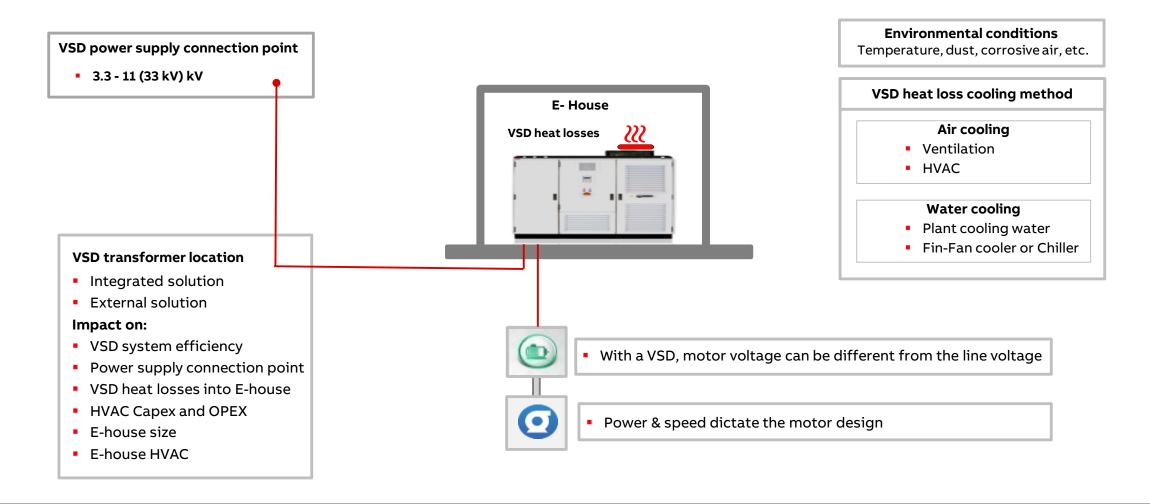




ABB's drive experts support you in selecting the most economical solution for your specific project.



VSD system design and selection criteria





Case study: 2.5 MW air-cooled pump drive

Maintenance during 20 years lifetime

ACS2000	Replacement required from start up
Power modules	No replacement required
Foil DC link capacitor	No replacement required
EMC filter AC capacitor	11 years
Printed circuit boards, power supplies	11 years

Multicell topology	Replacement required from start up
Power cells	5 – 9 years
DC link capacitors	5 – 9 years
Printed circuit boards, power suppllies	8 – 11 years



DC link capacitor module equipped with long lifetime self-healing foil capacitors and thyristor crowbar (fuse-less design)



Withdrawable phase modules for simple and fast removal

Low part count topology

ACS2000:

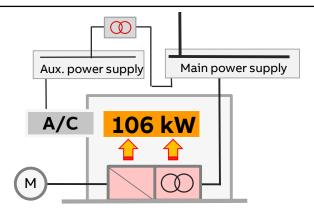
Optimized for minimum Total Cost of Ownership and equipped with long-life components requiring a low amount of maintenance during the expected life time > 20-year



Case study: 2.5 MW air-cooled pump drive

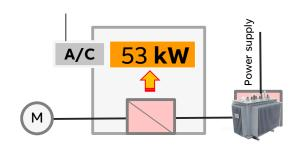
Heat losses external vs. internal transformer

Integrated transformer



- Typical VSD with intergrated transformer efficiency: 96%
- Converter losses into E-house: 4%
- High E-house A/C equipment cost (CAPEX)
- High A/C aux. power demand (CAPEX & OPEX)
- High cooling air flow demand

External transformer



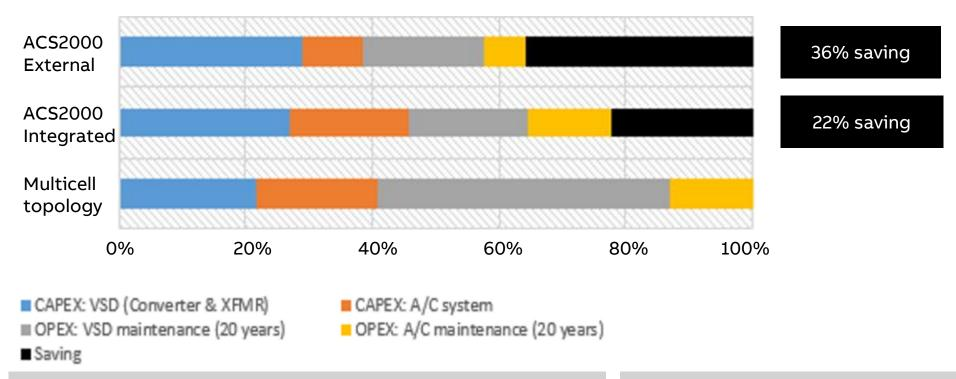
- Typical VSD with external transformer efficiency: 97%
- Converter losses into E-house: 2%
- External transformer efficiency: 99%

50% less E-house cooling (A/C) with external transformer solution compared to integrated transformer solution.



Case study: 2.5 MW air-cooled pump drive

Integrated vs. external transformer of ACS2000 vs. multicell topology



Energy cost savings of external transformer solution not included

ACS2000:

Optimized for minimum Total Cost of Ownership and equipped with long-life components requiring a low amount of maintenance during the expected life time > 20-year

Multicell topology:

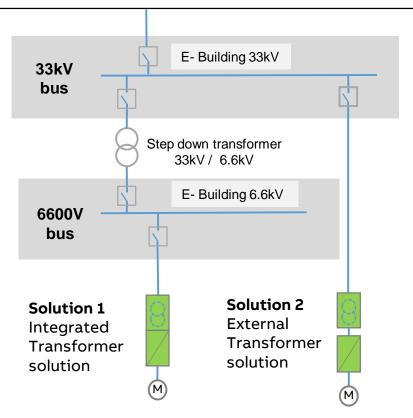
Optimized for minimum upfront investment cost of the VSD (converter & integrated transformer)



Case study: VSD power supply voltage level – 33kV / 6.6 kV

Example

Integrated and external transformer solution



Benefits of solution 2

CAPEX savings:

 Needs one less transformer, saving the cost of 33kV / 6.6kV step down transformer

OPEX savings (power consumption):

- Assumed transmission losses of step down transformers: 1% (assumed 600 kW/h)
- Saving potential: 4.26 million kWh per year



The ACS2000 industrial drive

Reference cases.

ABB enables optimized pumping process in a large scale desalination plant

First time use of reverse osmosis on a large scale instead of evaporation technology to deliver fresh water to 1 million people.



Application





Water & Wastewater

Pumps

Customer need



- Stringent harmonic requirements
- High process pressures
- Operation under harsh environmental conditions

Solution



ABB offered a drive and motor package:

- ACS2000, 24 pieces
- ACS800, 32 pieces
- ABB motors



- Process optimization
- Smooth process integration
- Application specific product



Mining in a harsh environment with an ACS2000

The strong performance of the ACS2000 convinced the end-user to invest in further ACS2000 drives for an extension project.



Application



Mining

Conveyors

Customer need



- · Operation in remote location
- Robust and compact design with regenerative capacity and full starting torque
- Operation under harsh environmental conditions

Solution



ACS2000, 42 pieces equipped with:

- AFE
- DTL



- Cost savings lower transportation costs due to compact footprint
- Reduced floor space
- Clear and transparent communication between ABB and the end user
- Application specific product



ABB offers reliable solutions with the ACS2000

The customer's high satisfaction with the ACS2000's performance and reliability lead to a further customer order of ACS2000 drives for an extension project.



Application



Oil & Gas

Combustion air blower

Customer need



· Trustworthy and reliable drive

The customer insisted that the ACS2000 is included in the OEM offering.

Solution



ACS2000, 2 pieces

Previous order: ACS2000, 14 pieces for pump application



- Positive past experience
- Reliable product
- Good relationship of ABB with end user and OEM



ACS2000 allows tailored solution

ACS2000 performing in a subsea multiphase pump application for an offshore oil and gas field, which accounts for a total production of 150'000 barrels of oil equivalent per day.



Application



Oil & Gas

Subsea MPP

Customer need



- · Highest personnel safety
- Suitable and certified for installation on an offshore platform
- Permanent magnet motor
- 1.5 km cable length

Solution



ACS2000, 2 pieces equipped with:

- Arc resistant design with active arc elimination
- Output sine filter suitable for output voltage boosting up to 7 kV
- Permanent magnet motor control
- Marine design with ABS spot approval



- Marine certification
- High personnel safety
- Application specific product



ACS2000 in action on a large oilfield

The end user is a major energy player, which produces and markets fuels, natural gas and low-carbon electricity.



Application



Oil & Gas

ESP

Customer need



- Long motor cables (>4 km)
- Highest personnel safety

Solution



ACS2000, 12 pieces equipped with:

- Arc resistant design with active arc elimination
- 6.6 kV output voltage to compensate the voltage drop along the long motor cables

ABB also provided the switchgear, which was tested together with the drive at ABB.



- ABB's extensive expertise enabled valued support
- High personnel safety
- Application specific product



ACS2000

Key values

High personnel safety





Maximum motor compatibility











Customer specific solution for demanding applications





#