


ABB MEASUREMENT & ANALYTICS | DATA SHEET

TBX5

pH, Redox (ORP) sensors with diagnostics



Measurement made easy

The most durable pH / Redox (ORP) sensors in the world

Next Step™ Solid State reference

· eliminates poisoning, pumping and plugging

Advantage™ series with solution ground rod

· permits continuous sensor diagnostics

Comprehensive selection of measuring electrodes

sensors designed to suit all application requirements

Combination style construction

 measuring, reference and temperature elements, all in one compact body

Insertion, submersion, flow-through and hot-tap

increases flexibility of installation

Operating temperatures up to 140 °C (284 °F)

• the highest glass temperature limit on the market

Operating pressures up to 21 bar (300 psi) and higher

the highest pressure limit on the market

The most durable pH / Redox (ORP) sensors in the world

A well-deserved reputation for ruggedness, longevity and accuracy hallmark the TB(X)5 series pH / Redox sensors. The sensors are easily applied to most industrial measurement needs. They are renowned for their ability to outperform conventional sensors in the industries' toughest process applications.

Solid-state Next Step reference technology is the foundation for all TB(X)5 series electrodes. The totally solid inner reference chamber is charged with potassium chloride (KCI). This non-liquid reference all but eliminates poisoning, plugging and pumping problems that plague conventional liquid, slurry and gel designs.

The Next Step Advantage series incorporates a solution ground rod that enables sensor diagnostics.

All measurement functions are combined in one compact body: reference, measuring electrode, temperature sensor and ground rod. Using an integral potted cable, a completely sealed assembly is provided without in-process high impedance connections.

These advances in reference design, combined with superior glass electrode technology, result in an industrial sensor with unequalled durability and flexibility

Wide variety of sensors for most industrial applications

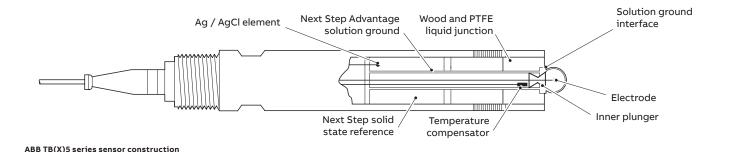
ABB offers a wide variety of standard sensors for most applications. These include variations in body style, measuring electrode type and shape, temperature compensator, junction type and shape and cable. Next Step Advantage sensors also allow choice of solution ground and O-ring materials.

Durable electrodes

The TB(X)5 electrode design eliminates failures due to thermal stress caused by rapid temperature excursions. Unlike other sensors that use a large inner air bubble for expansion absorption, TB(X)5 electrodes use a unique inner plunger; providing more effective protection against temperature fluctuations.

The glass contains no barium, cobalt or uranium oxides. The impedance is low enough to maintain signal integrity, yet high enough to remain chemically durable with little or no sodium ion (Na⁺) error.

The electrodes are available in several measuring element types ensuring greatest process optimization.



Electrode types and ratings

Code	Туре	Description	Range	Operating te	•	Ratings Impedance at
				°C	°F_	25 °C (77 °F)
1	Flat glass	High density duty with heavy fouling. Electrode flush with liquid junction. Low Na⁺ error.	0 to 14 pH	10 to 100	60 to 212 ¹	650 MΩ
2	General-purpose glass	For light to medium duty and lower temperature applications. Not for high pH.	0 to 12 pH	0 to 100	32 to 212	200 ΜΩ
3	High temperature glass	Versatile and suitable for high and low pH, strong chemicals and high temperature rated cabling.	0 to 14 pH	10 to 140	50 to 284	500 MΩ
5	Redox (ORP)	Platinum (Pt) element.	0 to ±2000 mV	0 to 140	32 to 284	1 kΩ
A	Redox (ORP)	Gold (Au) element.	0 to ±2000 mV	0 to 140	32 to 284	1 kΩ
F	Fluoride / Acid	Resistant to etching by up to several percent HF and strong acids.	0 to 12 pH	10 to 80 ²	50 to 176 ²	500 MΩ
J	Coating resistant high temperature	Versatile and suitable for high and low pH, strong chemicals.	0 to 14 pH	10 to 140	50 to 284	500 MΩ

Notes. $\,^{\scriptscriptstyle 1}\,0$ to 121 °C (32 to 250 °F) for sterilization cycles

² 50 °C (122 °F) maximum recommended for high HF concentration

Body style

Sensor bodies are constructed of Kynar (PVDF) or Ryton (PPS). TB5 series sensors use Solid-State Next Step references. The TBX5 series denotes Next Step Advantage types with integral solution ground.

Model number	er		
Solid-state Next Step	Next Step Advantage	Body	Application
TB551	TBX551	PPS	In-line, twist-lock, submersion
TB556	TBX556	PVDF	In-line, threaded, submersion
TB557	TBX557	PVDF	Ball valve retractor, hot-tap
TB561	TBX561	PVDF	In-line, sterilizable
TB564	TBX564	PVDF	High pressure retractor, hot-tap
TB567	TBX567	PPS	In-line, high pressure



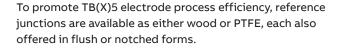
рн Type 1 – flat glass

pHType 2 – general purpose glass

Type 3 – high temperature glass

Type f – fluoride / acid resistant glass

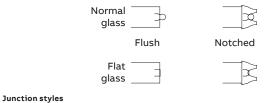
Type j – coating resistant glass



The hardwood junction is recommended for all general purpose duties particularly those requiring high resistance to coating. PTFE junctions are promoted for continuous processes over 11.0 pH or those containing known wood delignifiers such as strong caustics, bleaches and other oxidizers.

Flush junctions have no process protrusions and therefore supply excellent self-cleaning properties when used with flat glass and fitted at 90 ° in process pipelines.

Notched junctions provide an integral protection guard for normal bulb-style glasses and are especially suited for retractable and immersion sensors.





Electrode types

Sensor models and applications

Junction styles

Style	Description	Application
Flush	Flush with end of sensor	In-line, heavy fouling processes
Notched	Extends beyond junction providing electrode protection	Hot-tap (ball valve) and immersion sensors

Reference junction selection

CTD(V)			Flush			Notched
Sensor TB(X)	Wood	PTFE	Electrodes	Wood	PTFE	Electrodes
551	√	√	1, 2, 3, 5, A, F, J	Х	Х	Х
556	✓	✓	1, 2, 3, 5, A, F, J	✓	✓	1, 2, 3, 5, A, F, J
557	✓	✓	1	✓	✓	1, 2, 3, 5, A, F, J
561	✓	✓	1, 2, 3, 5, A, F, J	✓	✓	1, 2, 3, 5, A, F, J
564	✓	✓	1, 2, 3, 5, A, F, J	✓	✓	1, 2, 3, 5, A, F, J
567	✓	✓	2, 3, 5, A, F, J	Х	Х	Х


Note. \checkmark = Valid selection x = Invalid selection

Temperature compensation

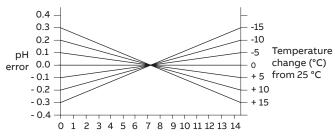
Temperature compensators enable analyzers to adjust for temperature effects on the glass pH electrode output (Nernst). Selected analyzers can also use this measurement to compensate for solution pH temperature effects.

Sensors can be ordered with integral temperature sensors or as external units.

The integral temperature compensator is available in two forms; Balco 3k and Pt100.



Integral temperature compensator



pH Error without temperature compensation

Cable options

TB(X)5 sensors offer complete flexibility of cabling options throughout the range. All cables are potted inside the sensor ensuring environmental protection.

The standard cable length for most sensors is $1.5\,\mathrm{m}$ (5 ft.). However, cables can be supplied as any continuous size up to 9 m (30 ft.).

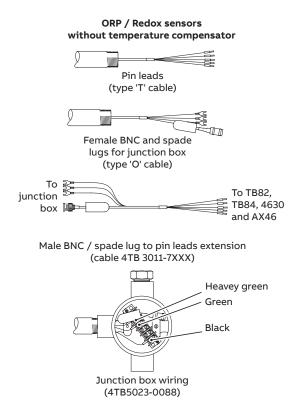
Standard accessories include junction boxes and submersion (immersion) couplers, typically used with extension cables for direct connection to ABB-TBI instruments.

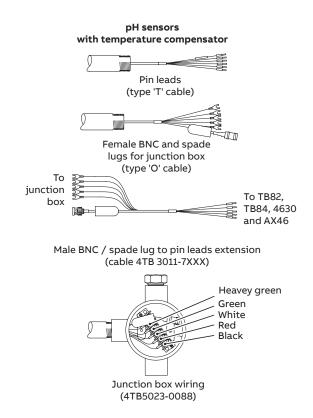
Extension cables also permit distances between sensor and instrument of up to 30 m (100 ft.) without external preamplifier.

A BNC / TC to pin terminal adapter is available for connection to TB82, TB84, 4630 and AX46 series instruments.

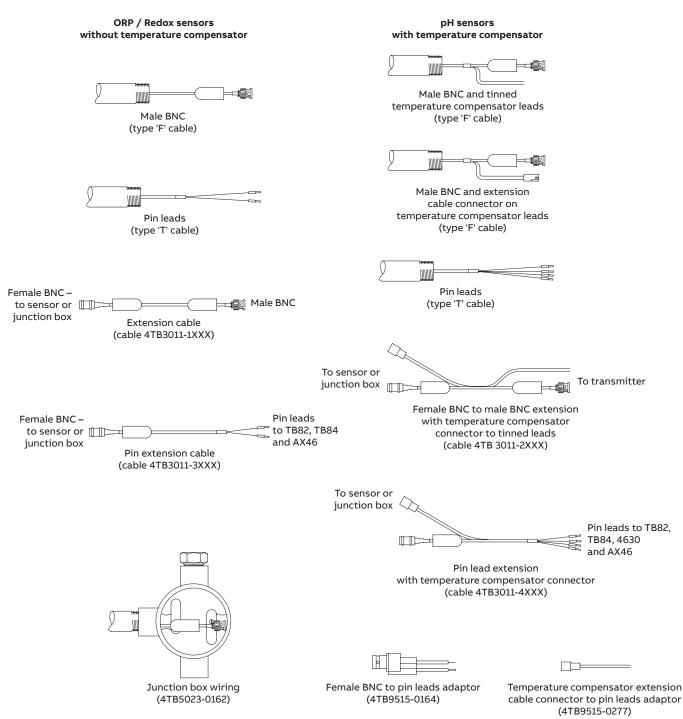
Sensors with pin terminals are selected with code option 'T'

Next Step Advantage sensor cables and junction box wiring (TBX5 sensors)





Solid state and Next Step reference sensor cables and junction box wiring (TB5 models)



Note. Junction box not supplied with cable gland kit (part number: 4TB9515-0244)

TB551 and TBX551 Ryton sensors

TB(X)551 sensors are in-line flow-through or submersible (immersion), general purpose, twist-lock style sensors. The sensor body is molded from chemically resistant Ryton® (PPS).

The sensor can be adapted to 1 in. fittings by either a threaded Ryton receptacle or a twist-lock receptacle. The twist-lock receptacle is available in Kynar® (PVDF) or stainless steel.

Optional electrode guards protect the electrode in submersion (immersion) applications.



TB(X)551 Ryton sensors

Specification

Applications

In-line, flow-through, submersible (immersion)

Maximum pressure / temperature

690 kPa (100 psi) at 140 °C (284 °F)

Features

Low cost, universal type.

Adapter for twist-lock, or threaded-cap, insertion

Material

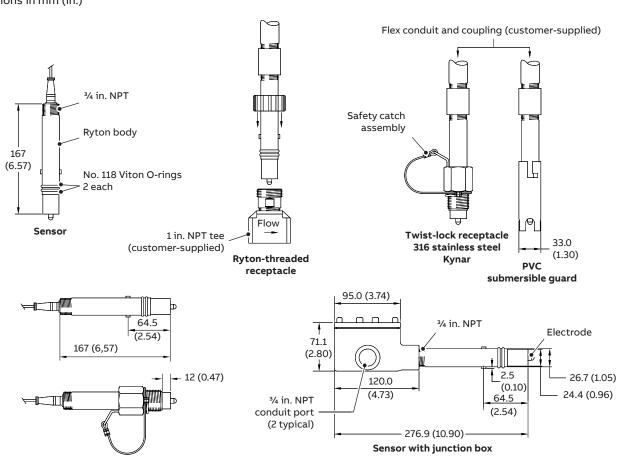
Body Ryton (polyphenylene sulphide)

Junction Wood or PTFE

Junction types Flush

Overall dimensions - TB(X)551

Dimensions in mm (in.)



Ordering information - TB551

Standard solid-state sensors – no solution ground rod Next Step in-line, twist-lock, immersion (submersible) Ryton body pH / ORP sensor assembly (690 kPa [100 psi] at 140 °C [284 °F])	TB551	Х	Х	Х	х	Х	Х	хх
Measuring electrode								
Flat glass (10 to 100 °C, 0 to 14 pH) for high particulates with flow at 90 ° Glass, pH (0 to 100 °C, 0 to 12 pH) High temperature glass (5 to 140 °C, 0 to 14 pH) Platinum, Redox (ORP) Gold, Redox (ORP) Glass, pH, fluoride-resistant (10 to 80 °C, 0 to 12 pH) Coat-resistant glass / high temperature (5 to 140 °C, 0 to 14 pH)		1 2 3 5 A F J						
Integral thermocompensation								
None $3~k\Omega~Tinned~leads~^2$ $3~k\Omega~Extension~cable~connector~^2$ Pt100 Tinned~leads~ 2,3 Pt100 Extension~cable~connector~ 2,3			0 1 2 3 4					
Liquid junction								
Wood, flush PTFE, flush PTFE, recessed Wood, flush, Next Step reference PTFE, flush, Next Step reference				1 3 4 A B				
Solution ground rod material			N/A					
O-ring material			N/A					
Body style					-			
Ryton body					0			
Accessory hardware								
None Stainless steel, twist-lock receptacle (4TB5205-0118) Kynar (PVDF), twist-lock receptacle (4TB5205-0119) PVC, submersible guard (4TB5205-0120) Ryton (PPS), threaded receptacle (4TB9515-0120)						0 2 3 4 6		
Units of measure, integral sensor cable ⁵								
BNC connector, feet Tinned / Pin leads, feet ¹ Use when JB (below) is selected ^{6,7}							F T O	
Length, integral sensor cable								_
1 ft. (0.3 m) 30 ft. (8.8 m) enter length (in 5 ft. increments) (available in increments of 5 in. (12.7 cm) to 30 in With junction box 6,7 Less junction box 6,7	n. (76.2	cm).						J B

- 1 For direct connection to APA592, TB82, TB84, 4630 / 35 and AX46 transmitters or other supplier devices, using terminal blocks.
- 2 Not available for Redox (ORP) electrodes (codes 5 & A).
- 3 Not available for fluoride-resistant electrodes (code F). Compatible with APA592, TB82, TB84, 4630 / 35 and AX46 instruments.
- 4 Kalrez® O-rings only for solution ground sleeve. External O-rings are Viton.
- 5 There are two options to connect to a transmitter using terminal blocks:
 - Option 1 use BNC / TC to PIN adapter with conduit fitting or BNC / TC to PIN adapter. In either case temperature compensator code must be 2 or 4.
 - Option 2 select T in integral cable code, not designed for use with extension cables or junction box.

- 6 TB551: junction box mounted on sensor.

 Cable length approximately 102 mm (4 in.). Requires extension cable.
- 7 TB(X)551: when selecting JB or JS, cable length is approximately 102 mm (4 in.). Requires extension cable. If junction box is ordered separately and longer cable lengths are required, enter length under code for integral cable.

Ordering information – TBX551

Sensors for self-checking – with solution ground rod TBX551 Next Step Advantage, in-line, twist-lock, submersible (immersion) ¹ Ryton body pH / ORP sensor assembly (690 kPa [100 psi] at 140 °C [284 °F])	X	X	X	X	Х	X	X	Х	ХХ
Measuring electrode									
Flat glass (10 to 100 °C, 0 to 14 pH) for high particulates with flow at 90 ° Glass, pH (0 to 100 °C, 0 to 12 pH)	1 2								
High temperature glass (5 to 140 °C, 0 to 14 pH)	3								
Platinum, Redox (ORP)	5								
Gold, Redox (ORP)	A								
Glass, pH, fluoride-resistant (10 to 80 °C, 0 to 12 pH) Coat-resistant glass / high temperature (5 to 140 °C, 0 to 14 pH)	F J								
Integral thermocompensation									
None		0							
3kΩ Tinned leads ²		1							
Pt100 Tinned leads ^{2,3}		3							
Liquid junction			_						
Wood, flush			1						
PTFE, flush			3						
Wood, flush, Next Step reference			A						
PTFE, flush, Next Step reference			В						
Solution ground rod material 316 stainless steel				1					
Titanium				2					
Hastelloy® B2				3					
O-ring material					_				
Viton					1				
EPDM					2				
Silicone					3				
Kalrez					4				
Body style									
Ryton body						0			
Accessory hardware									
None							0		
Stainless steel, twist-lock receptacle (4TB5205-0118)							2		
Kynar (PVDF), twist-lock receptacle (4TB5205-0119) PVC, submersible quard (4TB5205-0120)							3 4		
Ryton (PPS), threaded receptacle (4TB9515-0120)							6		
Units of measure, integral sensor cable 5								J	
Tinned / Pin leads, feet ¹								Т	
Use when JB (below) is selected ^{6,7}								0	
Length, integral sensor cable									_
1 ft. (0.3m) 30 ft. (8.8 m) enter length (in 5 ft. increments) (available in increments of 5 in. (12.7 cm) to 3 With junction box $^{6.7}$ Less junction box $^{6.7}$	30 in.	(76.2	cm).						 J E J S

- 1 For direct connection to APA592, TB82, TB84, 4630 / 35 and AX46 transmitters or other supplier devices, using terminal blocks.
- 2 Not available for Redox (ORP) electrodes (codes 5 & A).
- ${\bf 3} \quad \text{Not available for fluoride-resistant electrodes (code F). Compatible with APA592, TB82, TB84, 4630 / 35 and AX46 instruments.}$
- 4 Kalrez O-rings only for solution ground sleeve. External O-rings are Viton.
- 5 There are two options to connect to a transmitter using terminal blocks:
 - Option 1 use BNC / TC to PIN adapter with conduit fitting or BNC / TC to PIN adapter. In either case temperature compensator code must be 2 or 4.
 - Option 2 select T in integral cable code, not designed for use with extension cables or junction box.

- 6 TB551: junction box mounted on sensor.
 Cable length approximately 102 mm (4 in.). Requires extension cable.
- 7 TB(X)551: when selecting JB or JS, cable length is approximately 102 mm (4 in.). Requires extension cable. If junction box is ordered separately and longer cable lengths are required, enter length under code for integral cable.

TB556 & TBX556 Kynar sensors

TB(X)556 sensors are threaded style sensors suitable for submersion (immersion) and insertion into the process pipes.

Mounting thread size is 3/4 in. NPT.

The sensor is available in several insertion lengths from the standard 40 mm (1.5 in.) to a maximum of 127 mm (5 in.). The sensor body is molded from chemically resistant Kynar



TB(X)556 Kynar sensors

Specification

Applications

3/4 in. NPT process connection, in-line, submersion (immersion)

Maximum pressure / temperature

690 kPa (100 psi) at 80 °C (176 °F) 276 kPa (40 psi) at 140 °C (284 °F)

Material

Kynar (PVDF) as standard Body

Wood or PTFE Junction

Junction types Flush

Notched

Flow-through

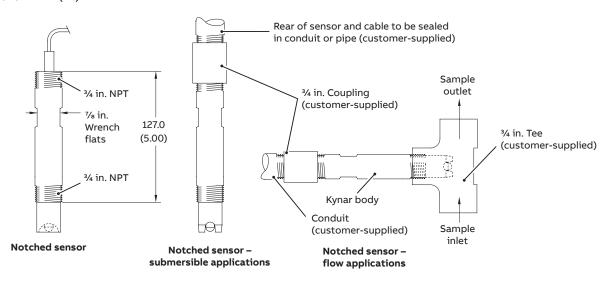
Specify insertion depth in code

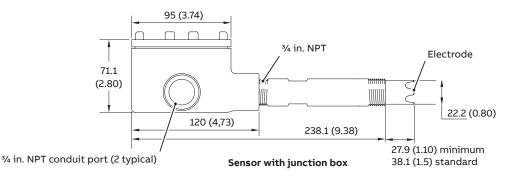
Submersion / Immersion

With notched junction

Overall dimensions - TB(X)556

Dimensions in mm (in.)





As specified up to 127.0 (5.00) maximum (see Note)

Note. 27.9 mm (1.1 in.) insertion depth not available on TBX Advantage sensors with solution grounds.

Ordering information - TB556

Standard solid-state sensors – no solution ground rod Next Step in-line, threaded, submersible (immersion), Kynar body pH / ORP sensor assembly (276 kPa [40 psi] at 140 °C [284°F] / 690 kPa [100 psi] at 90 °C [194 °F])	ТВ556	X	X	X	хх	X	X
Measuring electrode							
Flat glass (10 to 100 °C, 0 to 14 pH) for high particulates with flow at 90 °		1					
Glass, pH (0 to 100 °C, 0 to 12 pH)		2					
High temperature glass (5 to 140 °C, 0 to 14 pH)		3					
Platinum, Redox (ORP)		5					
Gold, Redox (ORP)		Α					
Glass, pH, fluoride-resistant (10 to 80 °C, 0 to 12 pH)		F					
Coat-resistant glass / high temperature (5 to 140 °C, 0 to 14 pH)		J					
ntegral thermocompensation							
None			0				
3kΩ Tinned leads ¹			1				
3kΩ Extension cable connector ¹			2				
Pt100 Tinned leads ^{1,2}			3				
Pt100 Extension cable connector 1,2			4				
Liquid junction							
Wood, flush				1			
PTFE, flush				3			
Wood, notched				5			
PTFE, notched				6			
Wood, flush, Next Step reference				Α			
PTFE, flush, Next Step reference				В			
Wood, notched, Next Step reference				D			
PTFE, notched, Next Step reference				Е	_		
Solution ground rod material			N/A				
O-ring material			N/A				
Body style							
Submersible (Immersion) probe ⁵					0 0		
0.8 in. insertion depth ³					0 8		
1.1 in. insertion depth					1 1		
1.5 in. insertion depth					1 5		
2.0 in. insertion depth					2 0		
2.5 in. insertion depth					2 5		
3.0 in. insertion depth					3 0		
3.5 in. insertion depth					3 5		
4.0 in. insertion depth					4 0		
4.5 in. insertion depth					4 5		
5.0 in. insertion depth ⁴					5 0		
Integral sensor cable ⁶							
BNC connector, feet						F	
Tinned / Pin leads, feet 7						Т	
Use when JB (below) is selected 8,9						0	
Length, integral sensor cable							
1 ft. (0.3 m) 30 ft. (8.8 m) enter length (in 5 ft. increments)							-
With junction box ^{8,9}							J
Less junction box ^{8,9}							J

- 1 Not available for Redox (ORP) electrodes (codes 5 & A).
- 2 Not available for fluoride-resistant electrodes (code F). Compatible with TB82, APA592, TB84, 4630 / 35 and AX46 instruments.
- 3 0.8 in. insertion option not available with liquid junction options D & E.
- **4** 5.0 in. insertion option not available with liquid junction options 1, 3, A, B.
- 5 Manufactured as 1.5 in.depth, includes cable strain relief.
- **6** There are two options to connect to a transmitter using terminal blocks:
 - Option 1 use BNC / TC to PIN adapter with conduit fitting or BNC / TC to PIN adapter. In either case temperature compensator code must be 2 or 4.
 - Option 2 select T in integral cable code, not designed for use with extension cables or junction box.

- 7 For direct conection to type TB82, APA592, TB84, 4630 / 35 and AX46 transmitters, or other supplier devices, using terminal blocks.
- 8 TB556: junction box or submersible (immersion) connector mounted on sensor. Cable length approximately 102 mm (4 in.).
 Requires extension cable for temperature compensator code must be 0, 2 or 4.
- 9 TB(X)556: junction box mounted on sensor. Cable length approximately 102 mm (4 in.). Requires extension cable for connection to transmitter. If junction box is ordered separately and longer cable lengths are required, enter cable length in code for integral cable.

Ordering information - TBX556

Sensors for self-checking –with solution ground rod TBX556 Next Step Advantage, in-line, threaded, submersible (immersion), Kynar body pH / ORP sensor assembly (276 kPa [40 psi] at 140 °C [284°F] / 690 kPa [100 psi] at 90 °C [194 °F])	X	Х	Х	Х	Х	Х	Х	XX
Measuring electrode	_							
Flat glass (10 to 100 °C, 0 to 14 pH) for high particulates with flow at 90 °	1							
Glass, pH (0 to 100 °C, 0 to 12 pH)	2							
High temperature glass (5 to 140 °C, 0 to 14 pH) Platinum, Redox (ORP)	5 5							
Gold, Redox (ORP)	A							
Glass, pH, fluoride-resistant (10 to 80 °C, 0 to 12 pH)	F							
Coat-resistant glass / high temperature (5 to 140 °C, 0 to 14 pH)	j							
Integral thermocompensation								
None		0						
$3k\Omega$ Tinned leads 1		1						
Pt100 Tinned leads ^{1,2}		3						
Liquid junction			_					
Wood, flush			1					
PTFE, flush			3					
Wood, notched			5					
PTFE, notched			6					
Wood, flush, Next Step reference			Α					
PTFE, flush, Next Step reference			В					
Wood, notched, Next Step reference			D					
PTFE, notched, Next Step reference			Е					
Solution ground rod material								
316 stainless steel				1				
Titanium				2				
Hastelloy® B2				3				
O-ring material								
Viton					1			
EPDM					2			
Silicone					3			
Kalrez					4			
Body style								
Submersible (Immersion) probe ⁵						0 0		
1.5 in. insertion depth						1 5		
2.0 in. insertion depth						2 0		
2.5 in. insertion depth						2 5 3 0		
3.0 in. insertion depth						3 0		
3.5 in. insertion depth 4.0 in. insertion depth						3 5 4 0		
4.0 in. insertion depth						4 0		
5.0 in. insertion depth ⁴						5 0		
Integral sensor cable ⁶							l	
Tinned / Pin leads, feet ⁷							Т	
Use when JB (below) is selected 8,9							0	
Length, integral sensor cable								_
1 ft. (0.3 m) 30 ft. (8.8 m) enter length (in 5 ft. increments)								
With junction box ^{8,9}								JE
Less junction box ^{8,9}								JS

- 1 Not available for Redox (ORP) electrodes (codes 5 & A).
- 2 Not available for fluoride-resistant electrodes (code F). Compatible with TB82, APA592, TB84, 4630 / 35 and AX46 instruments.
- ${f 3}$ 0.8 in insertion option not available with liquid junction options D & E.
- 4 5.0 in insertion option not available with liquid junction options 1. 3. A. B.
- 5 Manufactured as 1.5 in.depth, includes cable strain relief.
- **6** There are two options to connect to a transmitter using terminal blocks:
 - Option 1 use BNC / TC to PIN adapter with conduit fitting or BNC / TC to PIN adapter. In either case temperature compensator code must be 2 or 4.
 - Option 2 select T in integral cable code, not designed for use with extension cables or junction box.

- 7 For direct conection to type TB82, APA592, TB84, 4630 / 35 and AX46 transmitters, or other supplier devices, using terminal blocks.
- 8 TB556: junction box or submersible (immersion) connector mounted on sensor. Cable length approximately 102 mm (4 in.). Requires extension cable for temperature compensator code must be 0, 2 or 4.
- 9 TB(X)556: junction box mounted on sensor. Cable length approximately 102 mm (4 in.). Requires extension cable for connection to transmitter. If junction box is ordered separately and longer cable lengths are required, enter cable length in code for integral cable.

TB557 and TBX557 hot-tap retractable sensors

TB(X)557 sensors are hot-tap, ball valve insertion sensors. They enable sensor maintenance or replacement without interrupting the process.

An integral safety anti-blowout lip is incorporated into the sensor design, preventing accidental sensor removal. Unlike chain restraints, this safety-by-design is an integral part of the sensors' construction.

The sensor is inserted through a standard $1\frac{1}{2}$ in. or $1\frac{1}{4}$ in. full port ball valve which is sold seperately. Connection to a ball valve is by compression fitting available in either hand-tight with $1\frac{1}{4}$ in. NPT threads or wrench-tight with 1 in. NPT threads.

Additional fittings enable the assembly to be flushed and drained in situ and use a $1\frac{1}{2}$ in. NPT thread for connection to the ball valve



TB557 and TBX557 sensors

Specification

Applications

Insertion, hot-tap

Maximum pressure / temperature

690 kPa (100 psi) at 80 °C (176 °F) 276 kPa (40 psi) at 140 °C (284 °F)

Features

Insert / retract without disturbing process flow Replaceable electrode

Anti-blowout lip

No internal high-impedance connection

Material

Electrode Body Kynar (PVDF) as standard Sensor sheath 316 stainless steel variants Hastelloy or Titanium

External O-rings Viton

Junction Wood or PTFE
Junction types Flush (flat only)

Notched

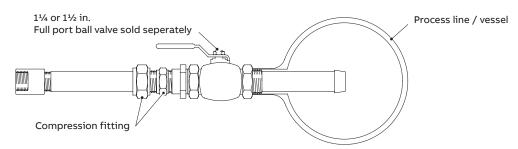
Lengths Standard 406 mm (16 in.)

Maximum 1524 mm (60 in.)

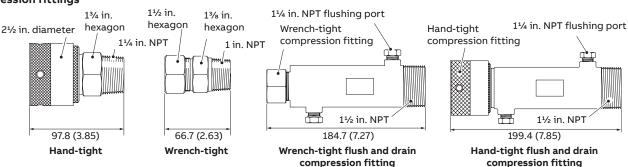
Overall dimensions

Dimensions in mm (in.)

Ball valve



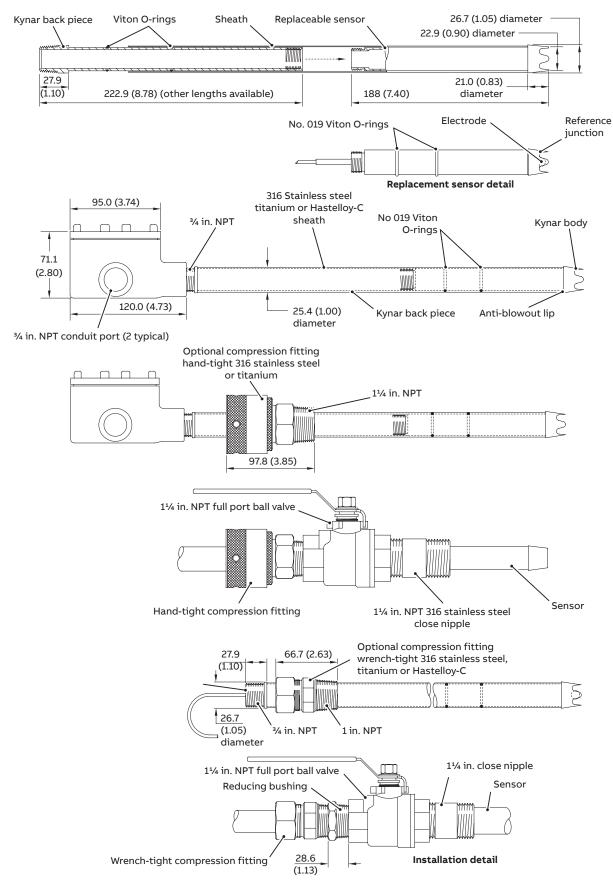
Compression fittings



...Overall dimensions

Dimensions in mm (in.)

TB(X)557



Ordering information – TB557

Standard solid-state sensors – no solution ground rod. Next Step ball valve insertion, hot-tap, TB557	X	Х	Х	Х	Х	Х	хх
Kynar body, pH / ORP sensor assembly (276 kPa [40 psi] at 140 °C [284°F] / 690 kPa [100 psi] at 90 °C [194 °F])							
Measuring electrode							
Flat glass (10 to 100 °C, 0 to 14 pH) for high particulates with flow at 90 °	1						
Glass, pH (0 to 100 °C, 0 to 12 pH) High temperature glass (5 to 140 °C, 0 to 14 pH)	2						
Platinum, Redox (ORP)	5						
Gold, Redox (ORP)	A						
Glass, pH, fluoride-resistant (10 to 80 °C, 0 to 12 pH)	F						
Coat-resistant glass / high temperature (5 to 140 °C, 0 to 14 pH)	J						
Integral temperature compensator							
None		0					
$3 \text{ k}\Omega$ Tinned leads $^{1 \text{ (see page } 17)}$		1					
3 kΩ Extension cable connector ¹		2					
Pt100 Tinned leads ^{1,2} Pt100 Extension cable connector ^{1,2}		3 4					
Pt100 Extension cable connector 1,2		- 4					
Reference junction							
Wood, flush 3 PTFE, flush ³			1 3				
Wood, notched			5				
PTFE, notched			6				
Wood, flush, Next Step reference ³			Α				
PTFE, flush, Next Step reference ³			В				
Wood, Notched, Next Step reference			D				
PTFE, Notched, Next Step reference			Е				
Solution ground rod material		N/A					
O-ring material		N/A					
Body style 13							
Replacement TB(X)557 electrode only				0			
16 in. Titanium sheath				7			
16 in. Hastelloy C sheath				A			
16 in. 316 Stainless steel sheath				B F			
20 in. Titanium sheath 24 in. Titanium sheath				G			
30 in. Titanium sheath				Н			
20 in. Hastelloy C sheath				J			
24 in. Hastelloy C sheath				K			
30 in. Hastelloy C sheath				L			
20 in. 316 Stainless steel sheath				М			
24 in. 316 Stainless steel sheath				N			
30 in. 316 Stainless steel sheath 36 in. Titanium sheath				P R			
60 in. 316 Stainless steel sheath				S			
Accessory hardware ⁴					1		
None 5					0		
316 Stainless steel compression fitting, wrench-tight					1		
Hastelloy C compression fitting, wrench-tight					2		
316 Stainless steel compression fitting, hand-tight					3		
Titanium compression fitting, hand-tight					4		
316 Stainless steel compression fitting, wrench-tight with flush and drain assembly					B F		
Titanium compression fitting, wrench-tight with flush and drain assembly Titanium compression fitting, wrench-tight					5		
316 Stainless steel compression fitting, hand-tight with flush and drain assembly					P		
Titanium compression fitting, hand-tight with flush and drain assembly					Т		
316 Stainless steel compression fitting, wrench-tight with flush and drain assembly, EPDM O-rings					C		
316 Stainless steel compression fitting, wrench-tight with flush and drain assembly, Kalrez O-rings					D		
Titanium compression fitting, wrench-tight with flush and drain assembly, EPDM O-rings					G		
Titanium compression fitting, wrench-tight with flush and drain assembly, Kalrez O-rings 316 Stainless steel compression fitting, hand-tight with flush and drain assembly, EPDM O-rings					H Q		
316 Stainless steel compression fitting, hand-tight with flush and drain assembly, Kalrez O-rings					R		
Titanium compression fitting, hand-tight with flush and drain assembly, EPDM O-rings					U		
Titanium compression fitting, hand-tight with flush and drain assembly, Kalrez O-rings					٧		
Integral sensor cable ⁶							
BNC connector, feet						F	
Tinned / Pin leads, feet ¹						Т	
Use when JB or J1 to J6 (below) are selected 8,9						0	
Length, integral sensor cable							
1 ft. (0.3 m) to 29 ft. (8.8 m) enter length (in 5 ft. increments) 10							
With junction box ¹¹ Replacement sensor for 16 in.sheath ¹²							ЈВ Ј1
Replacement sensor for 20 in.sheath ¹²							J 2
Replacement sensor for 24 in.sheath ¹²							J 3
Replacement sensor for 30 in.sheath 12							J 4
Replacement sensor for 36 in.sheath ¹²							J 5
Replacement sensor for 60 in.sheath 12							J 6

Ordering information – TBX557

Sensors for self-checking – with solution ground rod Next Step ADVANTAGE, ball valve insertion, hot-tap, Kynar body, pH / ORP sensor assembly (276 kPa [40 psi] at 140 °C [284°F] / 690 kPa [100 psi] at 90 °C [194 °F])	557 X	Х	Х	Х	х	Х	х	х	хх
Measuring electrode									
Flat glass (10 to 100 °C, 0 to 14 pH) for high particulates with flow at 90 °	1								
Glass, pH (0 to 100 °C, 0 to 12 pH)	2								
High temperature glass (5 to 140 °C, 0 to 14 pH)	3								
Platinum, Redox (ORP)	5								
Gold, Redox (ORP)	A								
Glass, pH, fluoride-resistant (10 to 80 °C, 0 to 12 pH) Coat-resistant glass / high temperature (5 to 140 °C, 0 to 14 pH)	F J								
Integral temperature compensator									
None		0							
$3k\Omega$ Tinned leads 1 (see page 17)		1							
Pt100 Tinned leads 1,2		3							
Reference junction			_						
Wood, flush ³			1						
PTFE, flush ³			3						
Wood, notched			5						
PTFE, notched Wood, flush, Next Step reference ³			6 A						
PTFE, flush, Next Step reference ³			В						
Wood, Notched, Next Step reference			D						
PTFE, Notched, Next Step reference			Е						
Solution ground rod material									
316 stainless steel				1					
Titanium				2					
Hastelloy B2				3					
O-ring material									
Viton EPDM					1 2				
Silicone					3				
Kalrez					4				
Body style 13									
Replacement TB(X)557 electrode only						0			
16 in. Titanium sheath						7			
16 in. Hastelloy C sheath 16 in. 316 Stainless steel sheath						A B			
20 in. Titanium sheath						F			
24 in. Titanium sheath						G			
30 in. Titanium sheath						Н			
20 in. Hastelloy C sheath						J K			
24 in. Hastelloy C sheath 30 in. Hastelloy C sheath						L			
20 in. 316 Stainless steel sheath						М			
24 in. 316 Stainless steel sheath						Ν			
30 in. 316 Stainless steel sheath						Р			
36 in. Titanium sheath 60 in. 316 Stainless steel sheath						R S			
Accessory hardware ⁴							J		
None 5							0		
316 Stainless steel compression fitting, wrench-tight							1		
Hastelloy C compression fitting, wrench-tight							2		
316 Stainless steel compression fitting, hand-tight							3		
Titanium compression fitting, hand-tight 316 Stainless steel compression fitting, wrench-tight with flush and drain assembly							4 5		
Titanium compression fitting, wrench-tight with flush and drain assembly							6		
Titanium compression fitting, wrench-tight							7		
316 Stainless steel compression fitting, hand-tight with flush and drain assembly							8		
Titanium compression fitting, hand-tight with flush and drain assembly							9		
Integral sensor cable ⁶									
Tinned / Pin leads, feet ⁷								T	
Use when JB or J1 TO J6 (below) are selected 8,9								0	
Length, integral sensor cable									
1 ft. (0.3 m) to 29 ft. (8.8 m) enter length (in 5 ft. increments) 10 With junction box 11									 ЈВ
Replacement sensor for 16 in.sheath 12									J B
Replacement sensor for 20 in.sheath ¹²									J 2
Replacement sensor for 24 in.sheath 12									J 3
Replacement sensor for 30 in.sheath 12									J 4
Replacement sensor for 36 in.sheath ¹² Replacement sensor for 60 in.sheath ¹²									J 5 J 6
replacement sensor for our instreact									J 0

- 1 Not available for Redox (ORP) electrodes (codes 5 & A).
- 2 Not available for fluoride-resistant electrodes (code F). Compatible with APA592, TB82, TB84, 4630 / 35 and AX46 instruments.
- Flush junctions for flat electrodes only (code 6).
- 4 Unless noted, standard hardware kits have Viton O-rings. Ball valve and process coupling sold separately.
- 5 Applicable for all body styles. Mandatory for replacement sensors (code 0 in Body Style section).
- There are two options to connect to a transmitter using terminal blocks:
 - Option 1 use BNC / TC to PIN adapter with conduit fitting or BNC / TC to PIN adaptor. In either case temperature compensator code must be 2 or 4.
 - Option 2 select T in integral sensor code, not designed for use with extension cables or junction box.
- 7 For direct connection to type APA592, TB82, TB84, 4630 / 35 and AX46 transmitters, or other supplier devices, using terminal blocks.


- 8 TB557: junction box mounted on sensor. Cable length varies to match body length style. Order code for body style and accessory hardware anything except zero. Requires extension cable.

 Order code for temperature compensator must be 0, 2 or 4.
- 9 TB(X)557: junction box mounted on sensor. Cable length approximately 102 mm (4 in.). Order code for body style and accessory hardware anything except zero. Code #######0, J, B. Requires extension cable. If junction box is ordered separately and longer cable lengths are desired, enter cable length in integral sensor code.
- 10 Standard cable length of 4 ft. (1.2 m) as measured from rear of sensor assembly with 16 in. sheath only. Maximum 29 ft. (8.8 m) cable only available with 16 in. sheath. Longer sheaths decrease length accordingly.
- 11 Applicable to sensors with junction boxes only.
- **12** Supplied with Integral sensor cable option 0 and Integral temperature compensator options 2 and 4 only.
- 13 Sheath lengths are approximately: 15.850 in (16 in), 19.850 in (20 in), 23.820 in (24 in), 29.769 in (30 in), and 59.638 in (60 in).

TB561 and TBX561 Sterilizable sensors

TB(X)561 sensors are designed for sterilizable or in-line applications and for measurements in process vessels or lines requiring periodic sterilization or cleaning. They are also used in the TB18 Safe-T-Clean valve and 4TB9515-0190 stainless steel flow cell.

The sensors are designed for use with a bushing and union nut but can also be retro-fitted into standard DN25 bushings with 0.983 in. to 0.995 in. internal diameters. All hardware required for use with the TB18 Safe-T-Clean or 4TB9515-0190 flowcell is included with valve or flowcell when purchased.



TB561 and TBX561 sensors

Specification

Applications

Batch processing with steam or chemical sterilization, fermenters, glass-lined reactors, pharmaceuticals, food and beverage

Maximum pressure / temperature

690 kPa (100 psi) at 90°C (176 °F) 448 kPa (65 psi) at 121 °C (250 °F) 276 kPa (40 psi) at 140 °C (284 °F)

Material

Electrode body Kynar (PVDF) as standard

Junction Wood or PTFE

Flush Junction types

Notched

Insertion depth

100 mm

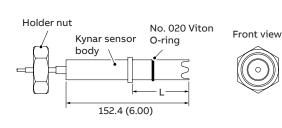
(100 mm required for TB18 Safe-T-Clean valve and flowcell)

Overall dimensions - TB(X)561

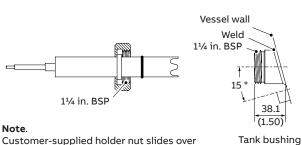
Dimensions in mm (in.)

Notes.

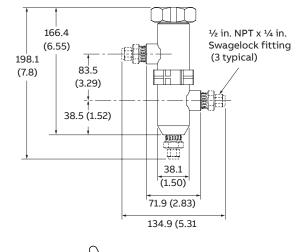
- 1. Dashed lines represent dimensions of flow cell kit with Swagelock fittings.
- 2. Flow cell kit without Swagelock fittings 4tb9515-0223 flow cell kit with Swagelock fittings 4tb9515-0190



Order code 100:L = 100.0 (3.94)



Customer-supplied holder nut slides over sensor and threads onto tank bushing



Flow cell (requires 100 mm sensor)



Ordering information - TB561

Standard solid-state sensors – no solution ground rod Next Step sterilizable Kynar body pH / ORP sensor assembly (448 kPa [65 psi] at 121 °C [250°F])	TB561	Х	X	Х	XXX	X	X >
Measuring electrode		•					
Flat glass (10 to 100 °C, 0 to 14 pH) for high particulates with flow at 90 ° $^{\rm 8}$		1					
Glass, pH (0 to 100 °C, 0 to 12 pH)		2					
High temperature glass (5 to 140 °C, 0 to 14 pH)		3					
Platinum, Redox (ORP)		5					
Gold, Redox (ORP)		A					
Glass, pH, fluoride-resistant (10 to 80 °C, 0 to 12 pH) Coat-resistant glass / high temperature (5 to 140 °C, 0 to 14 pH)		F J					
Integral temperature compensator		J					
None			0				
None 3 kΩ Tinned leads ²			1				
3 kΩ Extension cable connector ²			2				
Pt100 Tinned leads ^{2,3}			3				
Pt100 Extension cable connector ^{2,3}			4				
Reference junction				J			
Wood, flush				1			
PTFE, flush				3			
Wood, notched ⁷				5			
PTFE, notched ⁷				6			
Wood, flush, Next Step reference				Α			
PTFE, flush, Next Step reference				В			
Wood, notched, Next Step reference ⁷				D			
PTFE, notched, Next Step reference ⁷				Е	_		
Solution ground rod material			N/A				
O-ring material			N/A				
Insertion depth							
100 mm ⁹					1 0 0		
Units of measure, integral sensor cable ⁵							
BNC connector, feet						F	
Tinned / Pin leads, feet ¹						Т	
Use when JB / JS (below) are selected ^{6,7}						0	
Integral sensor cable							
1 ft. (0.3 m) to (30 ft) 8.8 m enter length (in 5 ft. increments)							-
With junction box 6,7							J
Less junction box / submersible coupler ^{6,7}							J

- 1 For direct connection to type TB82, APA592, TB84, 4630 / 35 and AX46 transmitters or other supplier devices, using terminal blocks.
- 2 Not available for Redox (ORP) electrodes (codes 5 & A).
- 3 $\,$ Not available for fluoride resistant electrodes (code F). Compatible with TB82, TB84, APA592, 4630 / 35 and AX46 instruments.
- 4 Insertion depth measured from wetted face of sensor flange to tip of guard.
- 5 There are two options to connect to a transmitter using terminal blocks:
 - Option 1 use BNC / TC to PIN adapter with conduit fitting or BNC / TC to PIN adapter. In either case temperature compensator code must be 2 or 4.
 - Option 2 select T in integral cable code, not designed for use with extension cables or junction box .
- 6 TB561: junction box mounted on sensor. Cable length approximately 102 mm (4 in.). Requires extension cable. If junction box is ordered separately and longer cable lengths are required enter length under code position for integral cable.
- 7 Not compatible with all TB18 Safe-T-Clean valve styles.
- 8 Required for use in most TB18 Safe-T-Clean valves.
- 9 Required for use with TB18 Safe-T-Clean valves and 4TB9515-0190 flowcell. Consult TB18 product specification sheet for comprehensive measuring electrode selection.

Ordering information - TBX561

Sensors for self-checking – with solution ground rod Next Step Advantage, sterilizable ¹ Kynar body pH / ORP sensor assembly (448 kPa [65 psi] at 121 °C [250°F])	TBX561	Х	Х	Х	Х	Х	xxx	Х	хх
Measuring electrode									
Flat glass (10 to 100 °C, 0 to 14 pH) for high particulates with flow at 90 ° 8 Glass, pH (0 to 100 °C, 0 to 12 pH) High temperature glass (5 to 140 °C, 0 to 14 pH) Platinum, Redox (ORP) Gold, Redox (ORP) Glass, pH, fluoride-resistant (10 to 80 °C, 0 to 12 pH)		1 2 3 5 A F							
Coat-resistant glass / high temperature (5 to 140 °C, 0 to 14 pH)		J							
Integral temperature compensator None 3kΩ Tinned leads ² Pt100 Tinned leads ^{2,3}			0 1 3						
Reference junction				1					
Wood, flush PTFE, flush Wood, notched ⁷ PTFE, notched ⁷ Wood, flush, Next Step reference PTFE, flush, Next Step reference Wood, notched, Next Step reference ⁷ PTFE, notched, Next Step reference ⁷				1 3 5 6 A B D E					
Solution ground rod material									
316 stainless steel Titanium Hastelloy B2					1 2 3				
O-ring material						-			
Viton EPDM Silicone Kalrez						1 2 3 4			
Insertion depth ⁴							_		
100 mm ⁹							1 0 0		
Units of measure, integral sensor cable ⁵									
Tinned / Pin leads, feet ¹ Use when JB / JS (below) are selected ^{6,7}								T 0	
Length, integral sensor cable									_
1 ft. (0.3 m) 30 ft. (8.8 m) enter length (in 5 f.t increments) With junction box $^{6.7}$ Less junction box $^{6.7}$									 ЈВ ЈЅ

- 1 For direct connection to type TB82, APA592, TB84, 4630 / 35 and AX46 transmitters or other supplier devices, using terminal blocks.
- 2 Not available for Redox (ORP) electrodes (codes 5 & A).
- 3 $\,$ Not available for fluoride resistant electrodes (code F). Compatible with TB82, TB84, APA592, 4630 / 35 and AX46 instruments.
- 4 Insertion depth measured from wetted face of sensor flange to tip of guard.
- 5 There are two options to connect to a transmitter using terminal blocks:
 - Option 1 use BNC / TC to PIN adapter with conduit fitting or BNC / TC to PIN adapter. In either case temperature compensator code must be 2 or 4.
 - Option 2 select T in integral cable code, not designed for use with extension cables or junction box .
- 6 TB561: junction box mounted on sensor. Cable length approximately 102mm (4 in.). Requires extension cable. If junction box is ordered separately and longer cable lengths are required enter length under code position for integral cable.
- 7 Not compatible with all TB18 Safe-T-Clean valve styles.
- 8 Required for use in most TB18 Safe-T-Clean valves.
- 9 Required for use with TB18 Safe-T-Clean valves and 4TB9515-0190 flowcell. Consult TB18 Product Specification sheet for comprehensive measuring electrode selection.

TB564 and TBX564 high pressure hot-tap retractable sensors

TB(X)564 are high pressure, hot-tap, ball valve, insertion sensors. They permit sensor maintenance or replacement without interrupting the process.

For safety reasons, it is recommended that the operating pressure be reduced below 690 kPa (100 psi) during insertion and retraction of the sensor assembly.



TB564 and TBX564 sensors

Specification

Applications

High pressure, hazardous materials

Maximum pressure / temperature

2065 kPa (300 psi) at 140 °C (284 °F)

Features

Insert / retract without complete process shutdown*
Retraction housing for safety
Taps for flushing or pressurizing

Material

Electrode body Kynar (PVDF)
Ball-valve / hardware 316 stainless steel

External O-rings Viton

insertion; maximum 690 kPa (100 psi).

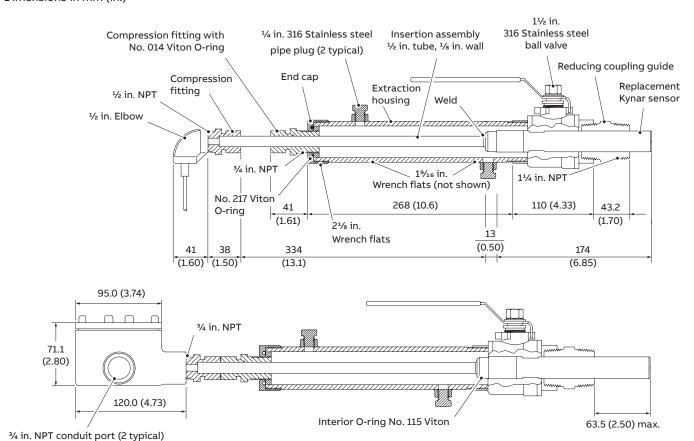
Junction Wood or PTFE

Junction types Flush
Notched

* Safe operating pressure limits are recommended during retraction /

Overall dimensions - TB(X)564

Dimensions in mm (in.)



Note.

All pipe threads have Loctite ${\tt @PST}$ sealant applied at the factory.

Ordering information - TB564

Standard solid-state sensors – no solution ground rod Next Step high pressure hot-tap pH / Redox (ORP) ¹ sensor assembly (2065 kPa [300psi] at 140 °C [284°F]	TB564	Х	Х	Х	Х	Х	Х	X
Measuring electrode								
Flat glass (10 to 100 °C, 0 to 14 pH) for high particulates with flow at 90 ° 8		1						
Glass, pH (0 to 100 °C, 0 to 12 pH)		2						
ligh temperature glass (5 to 140 °C, 0 to 14 pH)		3						
Platinum, Redox (ORP)		5						
Gold, Redox (ORP)		Α						
Glass, pH, fluoride-resistant (10 to 80 °C, 0 to 12 pH)		F						
Coat-resistant glass / high temperature (5 to 140 °C, 0 to 14 pH)		J						
ntegral temperature compensator								
lone			0					
β k $Ω$ Tinned leads $²$			1					
B kΩ Extension cable connector ²			2					
Pt100 Tinned leads ^{2, 3}			3					
Pt100 Extension cable connector ^{2,3}			4					
Reference junction								
Vood, flush				1				
PTFE, flush				3				
Wood, notched				5				
PTFE, notched				6				
Wood, flush, Next Step reference				Α				
PTFE, flush, Next Step reference				В				
Nood, Notched, Next Step reference				D				
PTFE, Notched, Next Step reference				Е				
Solution ground rod material			N/A					
O-ring material			N/A					
Body style								
Standard, Kynar sensor body					0			
Accessory hardware								
Replacement sensor only ⁴						0		
Model TB(X)564 sensor assembly, with ball valve and coupling						9		
Model TB(X)564 sensor assembly, without ball valve and coupling						Α		
Jnits of measure, integral sensor cable ⁵								
BNC connector, feet 7							F	
inned / Pin leads, feet (recommended) ¹							Т	
Jse when JB / JS (below) are selected ⁶							0	
ntegral sensor cable								
ft. (0.3 m) to 29 ft. (8.8 m) enter length (in 5 ft. increments)								_
Vith junction box ⁶								J
ess junction box ⁶								j

- 1 For direct connection to type TB82, APA592, TB84, 4630 / 35 and AX46 transmitters or other supplier devices using terminal blocks.
- 2 Not available for Redox (ORP) electrodes (codes 5 & A).
- 3 Not available for fluoride-resistant electrodes (code F). Compatible with TB82, APA592, TB84, 4630 / 35 and AX46 instruments.
- 4 Integral cable type T recommended, otherwise installation of BNC connector kit is required.
- 5 There are two options to connect to a transmitter using terminal blocks:
 - Option 1 use BNC / TC to PIN adapter with conduit fitting or BNC / TC to PIN adapter. In either case temperature compensator code must be 2 or 4.
 - Option 2 select T in sensor cable code, not designed for use with extension cables or junction box.
- 6 Junction box mounted on insertion rod. Cable length approximately 254 mm (10 in.). Requires extension cable to connect to transmitter. Order code for temperature compensator must be 0, 2 or 4. If sensor is ordered without accessory hardware a junction box must be ordered separately.
- **7** Requires BNC field mount for replacement sensors.
- 8 Maximum pressure: 690 kPa (100 psi).

Ordering information – TBX564

Sensors for self-checking – with solution ground rod Next Step Advantage, high pressure, hot-tap, pH / ORP sensor assembly (2065 kPa [300psi] at 140 °C [284°F])	TBX564	Х	Х	Х	X	Х	Х	Х	Х	Х
Measuring electrode										
Flat glass (10 to 100 °C, 0 to 14 pH) for high particulates with flow at 90 ° 8 Glass, pH (0 to 100 °C, 0 to 12 pH) High temperature glass (5 to 140 °C, 0 to 14 pH) Platinum, Redox (ORP) Gold, Redox (ORP) Glass, pH, fluoride-resistant (10 to 80 °C, 0 to 12 pH) Coat-resistant glass / high temperature (5 to 140 °C, 0 to 14 pH)		1 2 3 5 A F J								
Integral temperature compensator										
None $3k\Omega \mbox{ Tinned leads 2} \mbox{ Pt100 Tinned leads 2.} \label{eq:decomposition}$			0 1 3							
Reference junction										
Wood, flush PTFE, flush Wood, notched PTFE, notched Wood, flush, Next Step reference PTFE, flush, Next Step reference Wood, Notched, Next Step reference PTFE, Notched, Next Step reference				1 3 5 6 A B D E						
Solution ground rod material					_					
316 stainless steel Titanium Hastelloy B2					1 2 3					
O-ring material										
Viton EPDM Silicone Kalrez						1 2 3 4				
Body style										
Standard, Kynar sensor body							0			
Accessory hardware								-		
Replacement sensor only ⁴ Model TB(X)564 sensor assembly, with ball valve and coupling Model TB(X)564 sensor assembly, without ball valve and coupling								0 9 A		
Units of measure, integral sensor cable ⁶										
Tinned / Pin leads, feet (recommended) $^{ m 1}$ Use when JB / JS (below) are selected $^{ m 6}$									T 0	
Integral sensor cable										
1 ft. (0.3 m) to 29 ft. (8.8 m) enter length (in 5 ft. increments) With junction box $^{\rm 6}$ Less junction box $^{\rm 6}$] !] !

- 1 For direct connection to type TB82, APA592, TB84, 4630 / 35 and AX46 transmitters or other supplier devices using terminal blocks.
- 2 Not available for Redox (ORP) electrodes (codes 5 & A).
- 3 $\,$ Not available for fluoride-resistant electrodes (code F). Compatible with TB82, APA592, TB84, 4630 / 35 and AX46 instruments.
- 4 Integral cable type T recommended, otherwise installation of BNC connector kit is required.
- 5 There are two options to connect to a transmitter using terminal blocks:
 - Option 1 use BNC / TC to PIN adapter with conduit fitting or BNC / TC to PIN adapter. In either case temperature compensator code must be 2 or 4.
 - Option 2 select T in sensor cable code, not designed for use with extension cables or junction box.
- 6 Junction box mounted on insertion rod. Cable length approximately 254 mm (10 in.). Requires extension cable to connect to transmitter. Order code for temperature compensator must be 0, 2 or 4. If sensor is ordered without accessory hardware a junction box must be ordered separately.
- 7 Requires BNC field mount for replacement sensors.
- 8 Maximum pressure: 690 kPa (100 psi).

TB567 and TBX567 high pressure in-line sensors

TB(X)567 sensors are high pressure, in-line sensors. Their permissible pressure and temperature ratings are unique in the industry.

The assembly comprises two parts: a 316 stainless steel housing and a molded Ryton sensor body.

For applications above 1725 kPa (250 psi), please consult ABB.



TB567 and TBX567 sensors

Specification

Applications

High pressure insertion

Maximum pressure / temperature

1380 kPa (200 psi) at 140 °C (284 °F) 1725 kPa (250 psi) at 100 °C (212 °F)

Features

2-piece sensor, double O-ring Sealed body with stainless steel sleeve

Material

Electrode body Ryton (Polyphenylene sulphide)

Outer sleeve 316 stainless steel

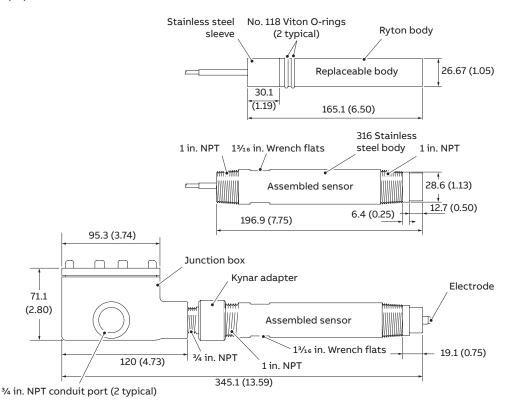
External O-rings Viton

Junction Wood or PTFE

Junction types Flush

Overall dimensions - TB(X)567

Dimensions in mm (in.)



Ordering information – TB567

Standard solid-state sensors – no solution ground rod Next Step in-line high-pressure pH / Redox (ORP) sensor assembly (1380 kPa [200 psi] at 140°C [284°F	TB567	X	Х	Х	Х	Х	Х	X X
Measuring electrode	1)							
Glass, pH (0 to 100 °C, 0 to 12 pH)		2						
High temperature glass (5 to 140 °C, 0 to 14 pH)		3						
Platinum, Redox (ORP)		5						
Gold, Redox (ORP)		Α						
Glass, pH, fluoride-resistant (10 to 80 °C, 0 to 12 pH)		F						
Coat-resistant glass / high temperature (5 to 140 °C, 0 to 14 pH)		J						
Integral temperature compensator								
None			0					
3 kΩ Tinned leads ²			1					
$3 k\Omega$ Extension cable connector 2			2					
Pt100 Tinned leads ^{2,3}			3					
Pt100 Extension cable connector ^{2,3}			4					
Reference junction								
Wood, flush				1				
PTFE, flush				3				
Wood, flush, Next Step reference				Α				
PTFE, flush, Next Step reference				В				
Solution ground rod material			N/A					
O-ring material			N/A					
Body style								
Model TB(X)567 sensor body					0			
Accessory hardware								
None						0		
Model TB(X)567 316 stainless steel sensor housing						8		
Units of measure, integral sensor cable ⁴								
BNC connector, feet							F	
Tinned / Pin leads, feet ¹							Т	
Use when JB / JS (below) are selected ⁵							0	
Integral sensor cable								
1 ft. (0.3 m) to 29 ft. (8.8 m) enter length (in 5 ft. increments)								
With junction box ⁵								J
Less junction box 5								J S

- 1 For direct connection to type TB82, APA592, TB84, 4630 / 35 and AX46 transmitters or other supplier devices using terminal blocks.
- 2 Not available for Redox (ORP) electrodes (codes 5 & A).
- 3 Not available for fluoride-resistant electrodes (code F). Compatible with TB82, TB84, 4630 / 35 and AX46 instruments.
- **4** There are two options to connect to a transmitter using terminal blocks:
 - Option 1– use BNC / TC to PIN adapter with conduit fitting or BNC / TC to PIN adapter. In either case temperature compensator code must be 2 or 4.
 - Option 2 select T in sensor cable code, not designed for use with extension cables or junction box.
- 5 Junction box mounted on sensor. Cable length approximately 254 mm (10 in.). Requires extension cable to connect to transmitter. Order code for temperature compensator must be 0, 2 or 4. If sensor is ordered without accessory hardware a junction box must be ordered separately.

Ordering information – TBX567

Sensors for self-checking – with solution ground rod Next Step Advantage, in-line, high pressure, pH / ORP ¹ sensor assembly (1380 kPa [200 psi] at 140°C [284°F])	TBX567	х	Х	х	х	х	х	х	х	хх
Measuring electrode										
Glass, pH (0 to 100 °C, 0 to 12 pH) High temperature glass (5 to 140 °C, 0 to 14 pH) Platinum, Redox (ORP) Gold, Redox (ORP) Glass, pH, fluoride-resistant (10 to 80 °C, 0 to 12 pH) Coat-resistant glass / high temperature (5 to 140 °C, 0 to 14 pH)		2 3 5 A F J								
Integral temperature compensator										
None 3kΩ Tinned leads ² Pt100 Tinned leads ^{2,3}			0 1 3							
Reference junction				_						
Wood, flush PTFE, flush Wood, flush, Next Step reference PTFE, flush, Next Step reference				1 3 A B						
Solution ground rod material					_					
316 stainless steel Titanium Hastelloy B2					1 2 3					
O-ring material						_				
Viton EPDM Silicone Kalrez						1 2 3 4				
Body style							_			
Standard, Kynar sensor body							0			
Accessory hardware										
None Model TB(X)567 316 stainless steel sensor housing								0 8		
Units of measure, integral sensor cable ⁴									_	
Tinned / Pin leads, feet ¹ Use when JB / JS (below) are selected ⁵									T 0	
Integral sensor cable										
1 ft. (0.3 m) to 29 ft. (8.8 m) enter length (in 5 ft. increments) With junction box $^{\rm 5}$ Less junction box $^{\rm 5}$										 ЈВ ЈЅ

- 1 For direct connection to type TB82, APA592, TB84, 4630 / 35 and AX46 transmitters or other supplier devices using terminal blocks.
- 2 Not available for Redox (ORP) electrodes (codes 5 & A).
- 3 Not available for fluoride-resistant electrodes (code F). Compatible with TB82, TB84, 4630 / 35 and AX46 instruments.
- **4** There are two options to connect to a transmitter using terminal blocks:
 - Option 1– use BNC / TC to PIN adapter with conduit fitting or BNC / TC to PIN adapter. In either case temperature compensator code must be 2 or 4.
 - Option 2 select T in sensor cable code, not designed for use with extension cables or junction box.
- 5 Junction box mounted on sensor. Cable length approximately 254 mm (10 in.). Requires extension cable to connect to transmitter. Order code for temperature compensator must be 0, 2 or 4. If sensor is ordered without accessory hardware a junction box must be ordered separately.

Accessories

Automatic cleaners

ABB sensors are designed to resist fouling and plugging especially when placed in sufficient velocity.

Sometimes a lack of velocity or the precipitative properties of the liquid require the use of an automatic cleaner.

ABB supplies jet-wash type cleaning facilities for submersion (immersion) TB556 sensors with $1\frac{1}{2}$ in. insertion depth.

When coupled to a customer-supplied solenoid valve delivering wash fluid, effective cleaning can be initiated by ABB pH instrumentation such as the TB84PH or AX46 series.

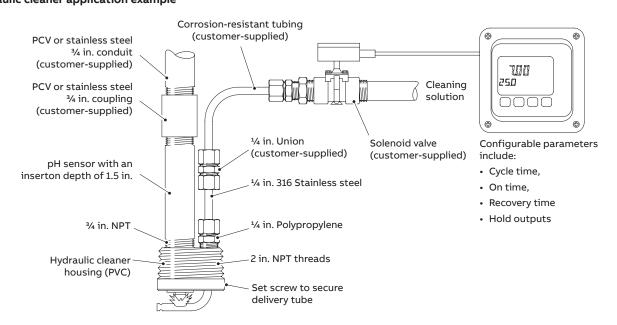
For example, the TB84PH can be configured:

wash cycle time
 wash on time
 wash recovery time
 hold function
 0 to 999 seconds
 0 to 999 seconds
 ON or OFF



Hydraulic cleaner with TB(X)556 sensor

Hydraulic cleaner application example



Specification

Model

4TB5205-0232

Materials

PVC, Polypropylene 316 stainless steel

Maximum pressure / temperature

690 kPa (100 psi) at 40 °C (104 °F) 276 kPa (40 psi) at 60 °C (140 °F)

...Accessories

Ball valve kits for TB(X)557 sensors

For use with compression fittings without flush and drain assemblies:

Model	Description
4TB5205-0174	1¼ in. 316 stainless steel ball valve kit for use with 1 in. wrench-tight compression fitting*
4TB5205-0255	1½ in. 316 stainless steel ball valve kit for use with 1 in. wrench-tight compression fitting*
4TB5205-0217	1¼ in. 316 stainless steel ball valve kit for use with 1¼ in. hand-tight compression fitting*
4TB5205-0254	1½ in. 316 stainless steel ball valve kit for use with 1¼ in. hand-tight compression fitting*
4TB5205-0175	$1\frac{1}{2}$ in. Kynar (PVDF) ball valve kit for use with 1 in. wrench-tight compression fitting*
4TB5205-0218	1½ in. Kynar (PVDF) ball valve kit for use with 1¼ in. hand-tight compression fitting*

 $^{{}^\}star \text{Kits}$ include ball valve and appropriately sized process connector and reducing bushing.

For use with compression fittings with flush and drain assemblies:

Model	Description
4TB5205-0285	$1\frac{1}{2}$ in. 316 stainless steel ball valve with $1\frac{1}{2}$ in. process connector

Miscellaneous

Model	Description	
4TB9515-0164	Female BNC to pin leads adap	tor
4TB9515-0244	Cable grip with reducer (1½ in. to 1 for use with junction	•
4TB9515-0277	Temperature compensator extens cable connector to pin leads adap	

Acknowledgements

- Hastelloy® is a registered trademark of Haynes International Inc.
- Kalrez® and Viton are registered trademarks of DuPont
- Dow Elastomers L.L.C. Kynar® is a registered trademark of Elf Atochem North America Inc.
- LOCTITE® is a registered trademark of Loctite Corporation
- Ryton® is a registered trademark Chevron Phillips Chemical Company
- Swagelok is a copyright of Swagelok Company. All rights reserved.
- Next Step $^{\text{TM}}$ and Next Step Advantage $^{\text{TM}}$ are trademarks of ABB Automation Inc.









ABB Limited Measurement & Analytics

Oldends Lane Stonehouse Gloucestershire GL10 3TA UK

Tel: +44 (0)1453 826 661 Fax: +44 (0)1453 829 671

Email: instrumentation@gb.abb.com

ABB Inc.

Measurement & Analytics

125 E. County Line Road Warminster PA 18974 USA

Tel: +1 215 674 6000 Fax: +1 215 674 7183

abb.com/measurement

We reserve the right to make technical changes or modify the contents of this document without prior notice. With regard to purchase orders, the agreed particulars shall prevail. ABB does not accept any responsibility whatsoever for potential errors or possible lack of information in this document.

We reserve all rights in this document and in the subject matter and illustrations contained therein. Any reproduction, disclosure to third parties or utilization of its contents – in whole or in parts – is forbidden without prior written consent of ABB.

© ABB, 2020