

ABB MEASUREMENT & ANALYTICS | DATA SHEET

NGC8206

Natural gas chromatograph



Measurement made easy

The NGC combines simplicity with low installation costs and unmatched performance, making it the ideal solution for natural gas custody transfer. The NGC8206 is a field mounted GC which sets a new standard for determining the heating value of natural gas.

The NGC (Natural Gas Chromatograph) performs on-site gas analysis and heating value computation where current chromatograph technology has been either impractical or unaffordable. This truly "transmitter-like" GC takes up no more room on the pipeline than most multivariable transmitters. The fast analysis cycle and automatic setup features make installation and maintenance unusually easy.

The state-of-the-art built-in 32 bit digital controller, the dual electronic carrier pressure regulators, oven-mounted sensors, and other low-noise electronics provide unparalleled sensitivity and months between calibrations.

- New design, more compact, more reliable, more precise
- Custody transfer/metrology quality GC for heating value and composition
- · Lower cost to purchase, install and operate

Description

The NGC8206 analyzes each sample utilizing established chromatographic techniques. The resulting information consists of mole percent values for the following:

- "Air" (Contains N2, Ar, CO and O2 but not CO2)
- C1 CO2 C2 C3 IC4 NC4
- NeoC5 IC5 NC5 C6+



Using process chromatographic techniques, the columns are back flushed so that the NGC8206 measures a C6+ peak. Users may input the results of a comprehensive lab analysis that reflects the split or ratio of C6 through C10 components. This ratio can be used in subsequent analysis and energy calculations. Calculated values include:

- Gas compressibility per AGA 8
- Real Relative Density (Specific Gravity)
- Btu/CV Value
- GPM (gallons of liquid per thousand cubic feet)
- Wobbe Index
- · Methane Number
- Optional calculations can include: AGA 10 speed of sound, Hydrocarbon Dew Point

Installation

The NGC8206 is a weatherproof device designed for installation "on the pipe" near to the sampling point. This means it is acceptable to mount outside - in a temperature range of 0°F to 130°F (–18°C to 55°C) [provides reliable operation for –20°F to 130°F (–29°C to 55°C) with low temperature option] onto a pipeline with 2" to 12" pipe sizes or with an optional pole mount configuration. A cold weather enclosure is also available if ambient conditions are below either the sampled gas dew point or the operational specifications of the unit.

Sample conditioning system

The integral stream selector for the NGC8206 allows sampling up to four (4) different natural gas streams. Up to two of these sample streams can be designated as the "calibration/validation sample". Optional sample conditioning modules are available to address natural gas streams that need additional filtering and "speed loops" to reduce sample transport lag times.

Operator interface

Functional setup and operation of the NGC8206 is accomplished by using a graphical user's interface software package called PCCU 32 (supplied with each unit) operating on a laptop PC in a Microsoft® Windows® environment. The "Windows®" utilities, combined with software designed specifically for the NGC8206, provide a powerful tool for operations, diagnostics, and downstream data handling.

The PC can be directly connected to the NGC8206 via an RS-232, USB, or Ethernet connection, or indirectly by remote telemetry (phone modem, radio, cell phone, satellite, etc.). The user is prompted through push-buttons, drop-down boxes, wizards, and dialog boxes for setup, operations, data collection and monitoring.

In addition, the unit has an optional ¼ VGA interactive display screen allowing the user access to basic analysis data. The user can also accomplish most of the "operator" functions from the front panel display with out the use of a laptop PC. The "Run-Hold-Calibrate" functions can be done via a magnet interface through the explosion proof glass in the display.

Standard features

Modular design includes

- Modular software application based plug in software modules
- Manifold module (internal tubing now replaced by manifold)
- Analysis section contains stream selection solenoids, pressure regulation, 32 bit digital detector electronics and a dual-train chromatograph in a single, replaceable module
- 32 bit digital, low-power controlling electronics, using Windows CE® (internal to GC unit)
- Microsoft® Windows® based man-machine interface software (PCCU 32)
- Lithium battery-backed RAM
- Two remote serial digital communications ports; one local port
- Comprehensive diagnostics and wizards available to users
- · Three-level security for user access control
- · Audit-quality historical data; date and time stamped

Auto-start cycle automatically

- Stabilizes oven temperature
- Confirms modules' functions
- Sets valve operation times
- · Locates natural gas components
- Locates flatural gas components
- Sets carrier gas pressures
- Gates natural gas components
- · Validates/calibrates
- · Returns to pipeline streams
- Operational alarms and events, time, and data stamped in a log.
- Memory: up to 2.052 GB
- Detectors constant temperature, glass encapsulated thermister beads for rugged service and long life. Will not burn out on loss of carrier.
- Dual 10 port valves have no moving metal parts.
- Low utility usage low-power, low-carrier, no instrument air required
- On demand or scheduled automatic calibration and diagnostics

Calibration options

- Exponential
- Linear
- Multi-point (6 points)

Standard options

- · Sample Conditioning System
- On board digital ¼ VGA display with multiple screen access
- USB (Host and Client) and Ethernet ports
- Calculation packages (eg, V.O.S., HCDP, Etc.)
- SD memory cards (up to 2 GB)
- · Feed-through heater
- C7+, C9+ analysis
- Optional: AI/DI, AO/DO per customer requirements
- · Optional: 24 hour temperature testing

Maintenance

The NGC8206 was designed from the ground up to be maintained by personnel with little or no prior knowledge of gas chromatography.

Both hardware and software are designed to provide low maintenance through easily replaceable electro-mechanical modules such as:

- · NGC termination panel
- NGC analytical module, an easily removable chromatograph subassembly, containing:
 - NGC manifold
 - Stream selector solenoid valves
 - GC module
 - Dual electronic carrier pressure regulator valves
 - Chromatograph pilot valve
 - NGC analytical processor
- · NGC feed-through (heater optional)
- Sample conditioning module (SCM)
- NGC controller, (32 bit processor)
- NGC 1/4 VGA display (optional)

Other maintenance support features

- Intuitive Local Operator Interface (PCCU 32) running Microsoft® Windows® environment
- Diagnostic software and wizards for maintenance
- Diagnostic file output system for e-mail support
- Digitized detector output (chromatogram) to PCCU 32
- Remote or local operation of PCCU 32
- Quick Start guide, Start up manual and Start up video

Historical data

The NGC8206 is designed to retain historical data. This data can be used for custody transfer needs, verify transmitter operation over time, and provide a limited data backup for communication link reliability.

The user is allowed to configure the period of the data retained by the NGC8206 via the Operator Interface.

The default¹ memory configuration provides the most recent 480 analysis cycles containing:

- · Normalized components
- Un-normalized components
- · Ideal Btu/CV
- Real Btu (wet and dry) / CV (superior and inferior)
- Relative density (specific gravity)
- Density
- GPM
- Wobbe index
- Alarms

Stream averages for the (default¹) 840 last hours, 35 last days and the most recent last month analyses. Operational Parameters for the (default¹) last 480 cycles (Diagnostics Report):

- · Selected peak times
- · Selected peak areas
- Ideal Btu/CV
- Carrier regulator pressure
- Oven temperature
- Ambient temperature
- Sample pressure
- · Detector noise values
- · Detector balance values

Audit logs (default¹)

- · Last 480 alarms
- Last 480 events

Data retained by the NGC8206 can be collected via a remote communication link or by the laptop PC local operator interface PCCU 32.

default1

The default memory configuration will provide for the data storage above. Users may reallocate the memory that is available.

Available accessories

- 120/240 V AC to 12 V DC GP and Exp power supplies
- · Pole or pipeline mounting kits
- Cold weather enclosure (also available in pipe mount configuration)
- Cold weather thermal jacket (future)
- Modular Sample System Conditioner options for
 - Non-pipeline quality natural gas sample
 - Sample transport lag-time needs
- Probes
- Temperature compensating fixed
- Temperature compensating retractable
- Liquid rejection
- Electrically heated, retractable
- Regulators (carrier and calibration blend)
- Start-up calibration/validation gas sample (±2% accuracy)
- Carrier Gas: 99.995% pure helium (chromatographic grade)
- · Hydrogen carrier (optional)
- SD memory card
- Export crating
- · Tool kit
- Welker liquid shut-offs
- · Various maintenance kits
- Customer Factory Acceptance Test (FAT)



Specifications



- Designed for Pipeline-Quality Natural Gas. 800 to 1500 Btu per standard cubic foot (29.8 to 55.9 megajoules/meter³) with less than 100 PPM H2S
- Calculations Per: GPA 2172-96 (Z by AGA 8 or ISO 6976-95; ISO 12213 (by AGA8); in the future – ASTM D 3588, GOST or ISO mass
- Environmental temperature
- Meet or exceeds GPA 2261-99 for linearity
- Four stream capability. Manual calibration required with 4 sample streams.
- Single auto calibration stream and 3 sample streams, or 2 auto calibration streams and 2 sample streams.

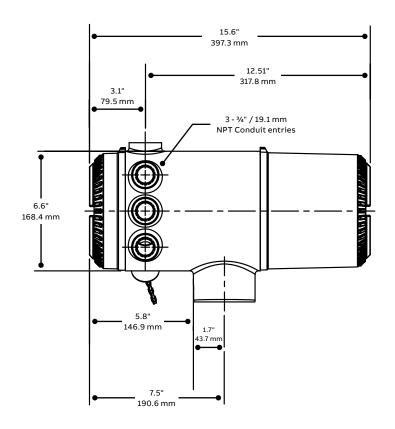
NGC8206 specifications	
Dimensions	6.75" diameter x 16" long x 9.00" tall 17.1 cm x 40.6 cm x 22.9 cm
Weight	Approximately 28 lb. / 12.7 Kg
Shipping weight	Approximately 47 lb. / 21.3 Kg
Weatherproof construction	CSA Type 4X, IECEx IP56, ATEX Type 4X (IP66 Equivalent), aluminum alloy with white polyester powder coating.
Carrier gas	Helium (1 large helium bottle should last between 9 months and 1 year)
Analysis time	Approximately five (5) minutes; cycles may be scheduled by user
Repeatability	± 0.125 Btu @ 1,000 Btu (± 0.0125%) @ ambient ± 0.25 Btu @ 1,000 Btu (± 0.025%) over temperature range
Temperature range (storage)	-22°F to +140°F (-30°C to 60°C)
Temperature range (normal)	0°F to 130°F (-18°C to 55°C)
Temperature range (cold weather enclosure)	-40°F to +130°F (-40°C to 55°C)
Moisture	95% relative humidity non-condensing
Supply voltage	10.5 to 16 V DC (Optional: 21 to 28 V DC)
Power consumption	@ 0°F (-18°C) Nominal: 7 Watts @ 15 V DC; 650 mA Start up: 45 Watts @ 15 V DC; less than 3 A
Certifications	NEC & CEC Class I, Div. 1, Groups B, C and D, T6: CFR 47, Part 15 C6: ATEX
Miscellaneous type approvals	Industry Canada, NMI (Netherlands), BRML (Romania), China Weight & Measures
Communications supported	Two serial digital ports, software selectable for RS-232, RS-485, or RS-422. One USB MMI (RS-232 or USB). Optional USB hub (host and client) and Ethernet ports.
Protocols supported	Totalflow Remote / Local MMI Totalflow / TCP Modbus / TCP Server Modbus / TCP Client Modbus ASCII or RTU (Modicon, WordSwap, or Danalyzer) DSFG
Memory	Up to a total 2.052 GB of RAM. CPU RAM Memory 20 MB. Nand Flash 32 MB. Data storage 128 MB to 2 GB

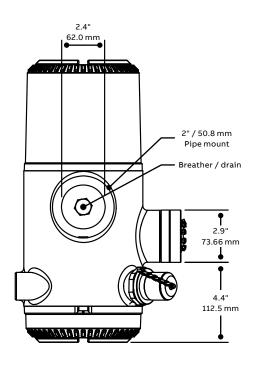


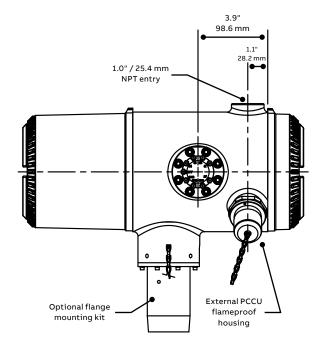




Installation dimensions







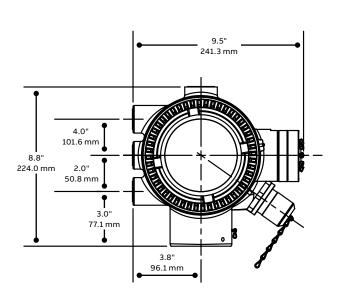




ABB Inc.

Measurement & Analytics

Quotes: totalflow.inquiry@us.abb.com Orders: totalflow.order@us.abb.com Training: totalflow.training@us.abb.com Support: totalflowsupport@us.abb.com

+1 800 442 3097 (opt. 2)

Main Office

7051 Industrial Boulevard Bartlesville, OK 74006 Ph: +1 918 338 4888

www.abb.com/upstream

California Office

4300 Stine Road Suite 405-407 Bakersfield, CA 93313 Ph: +1 661 833 2030

Kansas Office

2705 Centennial Boulevard Liberal, KS 67901 Ph: +1 620 626 4350

Texas Office - Odessa

8007 East Business 20 Odessa, TX 79765 Ph: +1 432 272 1173

Texas Office - Houston

3700 West Sam Houston Parkway South, Suite 600 Houston, TX 77042 Ph: +1 713 587 8000

Texas Office - Pleasanton

150 Eagle Ford Road Pleasanton, TX 78064 Ph: +1 830 569 8062

We reserve the right to make technical changes or modify the contents of this document without prior notice. With regard to purchase orders, the agreed particulars shall prevail. ABB does not accept any responsibility whatsoever for potential errors or possible lack of information in this document.

We reserve all rights in this document and in the subject matter and illustrations contained therein. Any reproduction, disclosure to third parties or utilization of its contents – in whole or in parts – is forbidden without prior written consent of ABB.

© Copyright 2018 ABB. All rights reserved.